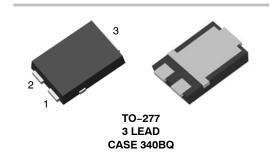
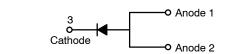
# 6 A, 200 V - 600 V Surface **Mount Ultrafast Rectifiers**

### ON Semiconductor®

#### www.onsemi.com





#### **Features**

- Very Low Profile: Typical Height of 1.1 mm
- Ultrafast Recovery Time
- Low Forward Voltage Drop
- Low Thermal Resistance
- Very Stable Operation at Industrial Temperature, 150°C
- RoHS Compliant
- Green Molding Compound as per IEC61249 Standard
- Lead Free in Compliance with EU RoHS 2011/65/EU Directive
- NRV Prefix for Automotive and Other Applications Requiring Unique Site and Control Change Requirements; AEC-Q101 Qualified and PPAP Capable

#### **MAXIMUM RATINGS**

Parameter	Symbol	Value	Unit
Repetitive Peak Reverse Voltage FES6D FES6G FES6J	$V_{RRM}$	200 400 600	V
Average Forward Rectified Current	I <sub>F(AV)</sub>	6	Α
Peak Forward Surge Current: 8.3 ms Single Half Sine-Wave Superimposed on Rated Load	I <sub>FSM</sub>	80	A
Operating Junction Temperature Range	TJ	-55 to +175	ç
Storage Temperature Range	T <sub>STG</sub>	−55 to +175	°C

Stresses exceeding those listed in the Maximum Ratings table may damage the device. If any of these limits are exceeded, device functionality should not be assumed, damage may occur and reliability may be affected.

#### ORDERING INFORMATION

Part Number	Top Mark	Package	Shipping <sup>†</sup>
FES6D	FES6D		
NRVFES6D*	FESOD	TO-277 3L (with DAP Option only)	5000 / Tape & Reel
FES6G	FF000		
NRVFES6G*	FES6G		
FES6J	FFCCI		
NRVFES6J*	FES6J		

<sup>†</sup>For information on tape and reel specifications, including part orientation and tape sizes, please refer to our Tape and Reel Packaging Specifications Brochure, BRD8011/D.

<sup>\*</sup>NRV Prefix for Automotive and Other Applications Requiring Unique Site and Control Change Requirements; AEC-Q101 Qualified and PPAP Capable.

# **THERMAL CHARACTERISTICS** (Values are at $T_A = 25^{\circ}C$ unless otherwise noted) (Note 1)

Parameter	Symbol	Value	Unit
Thermal Characteristics, Junction-to-Lead, Thermocouple Soldered to Cathode	$\Psi_{\sf JL}$	6	°C/W
Thermal Resistance, Junction-to-Ambient	$R_{\theta JA}$	100	°C/W

<sup>1.</sup> Per JESD51-3 Recommended Thermal Test Board.

# **ELECTRICAL CHARACTERISTICS** (Values are at $T_A = 25^{\circ}C$ unless otherwise noted)

			Value			
Symbol	Parameter	Conditions	FES6D	FES6G	FES6J	Unit
V <sub>F</sub>	V <sub>F</sub> Maximum Instantaneous Forward Voltage (Note 2)	I <sub>F</sub> = 6 A	1.05	1.20	2.2	V
		I <sub>F</sub> = 6 A, T <sub>J</sub> = 125°C	0.90	1.00	1.80	
I <sub>R</sub>	Maximum Reverse Current	T <sub>J</sub> = 25°C	2		μΑ	
	at Rated V <sub>R</sub>	T <sub>J</sub> = 125°C	200	500		
CJ	Typical Junction Capacitance	V <sub>R</sub> = 4 V, f = 1 MHz	60 45		45	pF
T <sub>rr</sub>	Typical Reverse Recovery Time	I <sub>F</sub> = 0.5 A, I <sub>R</sub> = 1 A, I <sub>RR</sub> = 0.25 A	25		ns	
		$I_F = 1 \text{ A, di/dt} = 50 \text{ A/}\mu\text{s, V}_R = 30 \text{ V}$	45			

Product parametric performance is indicated in the Electrical Characteristics for the listed test conditions, unless otherwise noted. Product performance may not be indicated by the Electrical Characteristics if operated under different conditions. 2. Pulse test with PW = 300  $\mu$ s, 1% duty cycle

#### **TYPICAL CHARACTERISTICS**

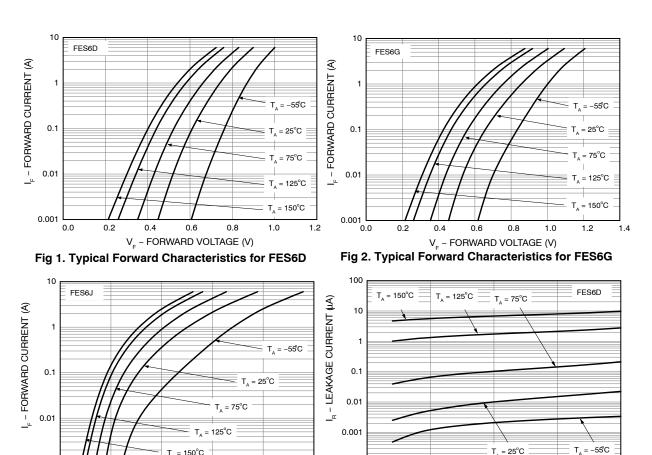


Fig 3. Typical Forward Characteristics for FES6J

V<sub>F</sub> - FORWARD VOLTAGE (V)

1.0

0.001

0.0

0.5

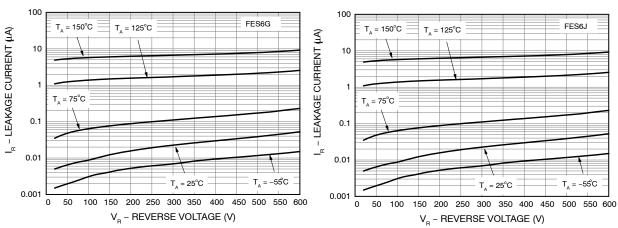
Fig 4. Typical Reverse Characteristics for FES6D

100

V<sub>D</sub> - REVERSE VOLTAGE (V)

150

200



1E-4

2.5

Fig 5. Typical Reverse Characteristics for FES6G

Fig 6. Typical Reverse Characteristics for FES6J

## **TYPICAL CHARACTERISTICS**

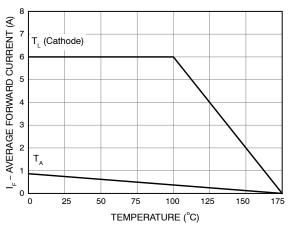


Fig 7. Forward Current Derating Curve

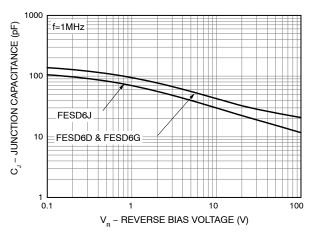
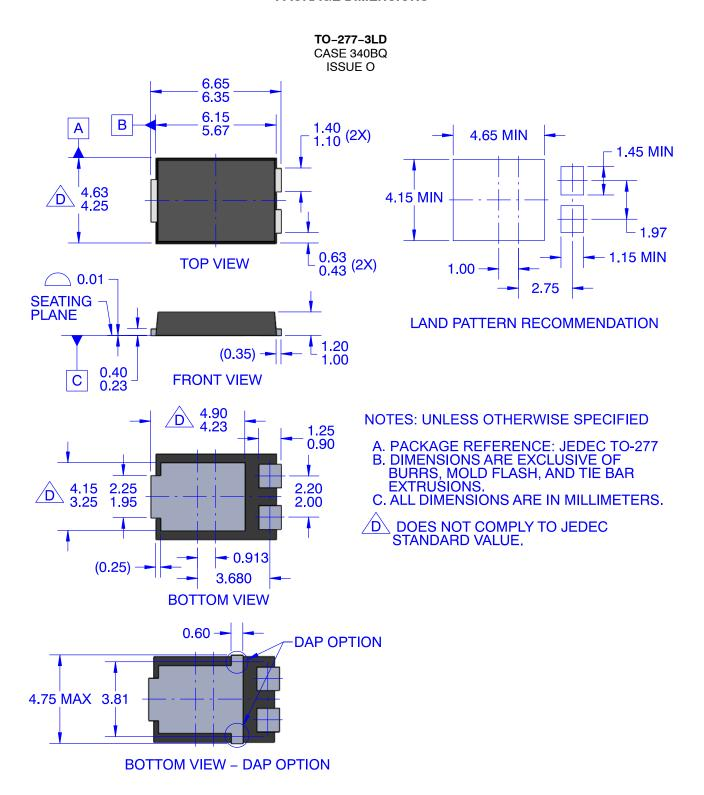


Fig 8. Typical Junction Capacitance

#### **PACKAGE DIMENSIONS**



ON Semiconductor and are trademarks of Semiconductor Components Industries, LLC dba ON Semiconductor or its subsidiaries in the United States and/or other countries. ON Semiconductor owns the rights to a number of patents, trademarks, copyrights, trade secrets, and other intellectual property. A listing of ON Semiconductor's product/patent coverage may be accessed at <a href="www.onsemi.com/site/pdf/Patent-Marking.pdf">www.onsemi.com/site/pdf/Patent-Marking.pdf</a>. ON Semiconductor reserves the right to make changes without further notice to any products herein. ON Semiconductor makes no warranty, representation or guarantee regarding the suitability of its products for any particular purpose, nor does ON Semiconductor assume any liability arising out of the application or use of any product or circuit, and specifically disclaims any and all liability, including without limitation special, consequential or incidental damages. Buyer is responsible for its products and applications using ON Semiconductor products, including compliance with all laws, regulations and safety requirements or standards, regardless of any support or applications information provided by ON Semiconductor products, including compliance with all laws, regulations and safety requirements or standards, regardless of any support or applications information provided by ON Semiconductor, "Typical" parameters which may be provided in ON Semiconductor data sheets and/or specifications can and do vary in different applications and actual performance may vary over time. All operating parameters, including "Typicals" must be validated for each customer application by customer's technical experts. ON Semiconductor does not convey any license under its patent rights nor the rights of others. ON Semiconductor products are not designed, intended, or authorized for use as a critical component in life support systems or any FDA Class 3 medical devices or medical devices with a same or similar classification in a foreign jurisdiction or any devices intend

#### **PUBLICATION ORDERING INFORMATION**

#### LITERATURE FULFILLMENT:

Literature Distribution Center for ON Semiconductor 19521 E. 32nd Pkwy, Aurora, Colorado 80011 USA Phone: 303-675-2175 or 800-344-3860 Toll Free USA/Canada Fax: 303-675-2176 or 800-344-3867 Toll Free USA/Canada Email: orderlit@onsemi.com N. American Technical Support: 800-282-9855 Toll Free USA/Canada

Europe, Middle East and Africa Technical Support: Phone: 421 33 790 2910 ON Semiconductor Website: www.onsemi.com

Order Literature: http://www.onsemi.com/orderlit

For additional information, please contact your local Sales Representative