

FJNS4202R

Switching Application (Bias Resistor Built In)

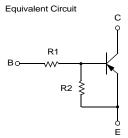
- Switching circuit, Inverter, Interface circuit, Driver Circuit
- Built in bias Resistor ($R_1=10K\Omega$, $R_2=10K\Omega$)
- Complement to FJNS3202R



PNP Epitaxial Silicon Transistor

Absolute Maximum Ratings T_a=25°C unless otherwise noted

Symbol	Parameter	Value	Units	
V _{CBO}	Collector-Base Voltage	-50	V	
V _{CEO}	Collector-Emitter Voltage	-50	V	
V _{EBO}	Emitter-Base Voltage	-10	V	
I _C	Collector Current	-100	mA	
P _C	Collector Power Dissipation	300	mW	
T _J	Junction Temperature	150	°C	
T _{STG}	Storage Temperature	-55 ~ 150	°C	



Electrical Characteristics T_a=25°C unless otherwise noted

Symbol	Parameter	Test Condition	Min.	Тур.	Max.	Units
BV _{CBO}	Collector-Base Breakdown Voltage	$I_C = -10\mu A, I_E = 0$	-50			V
BV _{CEO}	Collector-Emitter Breakdown Voltage	$I_C = -100 \mu A, I_B = 0$	-50			V
I _{CBO}	Collector Cut-off Current	V_{CB} = -40V, I_{E} =0			-0.1	μΑ
h _{FE}	DC Current Gain	V_{CE} = -5V, I_{C} = -5mA	30			
V _{CE} (sat)	Collector-Emitter Saturation Voltage	I _C = -10mA, I _B = -0.5mA			-0.3	V
f _T	Current Gain Bandwidth Product	V_{CE} = -10V, I_{C} =-5mA		200		MHz
C _{ob}	Output Capacitance	V_{CB} = -10V, I_{E} =0 f=1.0MHz		5.5		pF
V _I (off)	Input Off Voltage	V_{CE} = -5V, I_{C} = -100 μ A	-0.5			V
V _I (on)	Input On Voltage	$V_{CE} = -0.3V, I_{C} = -10mA$			-3	V
R ₁	Input Resistor		7	10	13	ΚΩ
R ₁ /R ₂	Resistor Ratio		0.9	1	1.1	

Typical Characteristics

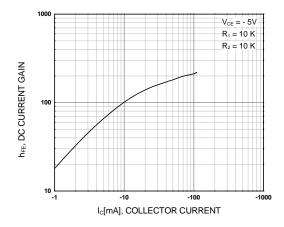


Figure 1. DC current Gain

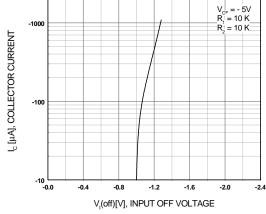


Figure 3. Input Off Voltage

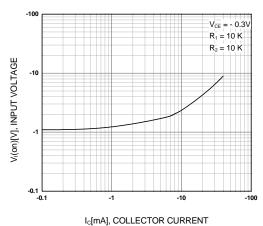


Figure 2. Input On Voltage

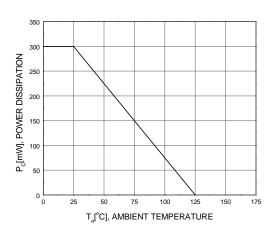
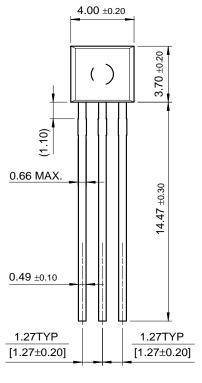



Figure 4. Power Derating

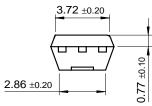
©2002 Fairchild Semiconductor Corporation Rev. A, July 2002

Package Dimensions

TO-92S







Dimensions in Millimeters

TRADEMARKS

The following are registered and unregistered trademarks Fairchild Semiconductor owns or is authorized to use and is not intended to be an exhaustive list of all such trademarks.

$ACEx^{TM}$	FASTr™	OPTOLOGIC®	SMART START™	VCX^{TM}
Bottomless™	FRFET™	OPTOPLANAR™	SPM™	
CoolFET™	GlobalOptoisolator™	PACMAN™	Stealth™	
$CROSSVOLT^{TM}$	GTO™	POP^TM	SuperSOT™-3	
DOME™	HiSeC™	Power247™	SuperSOT™-6	
EcoSPARK™	I^2C^{TM}	PowerTrench [®]	SuperSOT™-8	
E ² CMOS™	ISOPLANAR™	QFET™	SyncFET™	
EnSigna™	LittleFET™	QS TM	TinyLogic™	
FACT™	MicroFET™	QT Optoelectronics™	TruTranslation™	
FACT Quiet series™	MicroPak™	Quiet Series™	UHC™	
FAST [®]	MICROWIRE™	SLIENT SWITCHER®	UltraFET [®]	

DISCLAIMER

FAIRCHILD SEMICONDUCTOR RESERVES THE RIGHT TO MAKE CHANGES WITHOUT FURTHER NOTICE TO ANY PRODUCTS HEREIN TO IMPROVE RELIABILITY, FUNCTION OR DESIGN. FAIRCHILD DOES NOT ASSUME ANY LIABILITY ARISING OUT OF THE APPLICATION OR USE OF ANY PRODUCT OR CIRCUIT DESCRIBED HEREIN; NEITHER DOES IT CONVEY ANY LICENSE UNDER ITS PATENT RIGHTS, NOR THE RIGHTS OF OTHERS.

LIFE SUPPORT POLICY

FAIRCHILD'S PRODUCTS ARE NOT AUTHORIZED FOR USE AS CRITICAL COMPONENTS IN LIFE SUPPORT DEVICES OR SYSTEMS WITHOUT THE EXPRESS WRITTEN APPROVAL OF FAIRCHILD SEMICONDUCTOR CORPORATION.

As used herein:

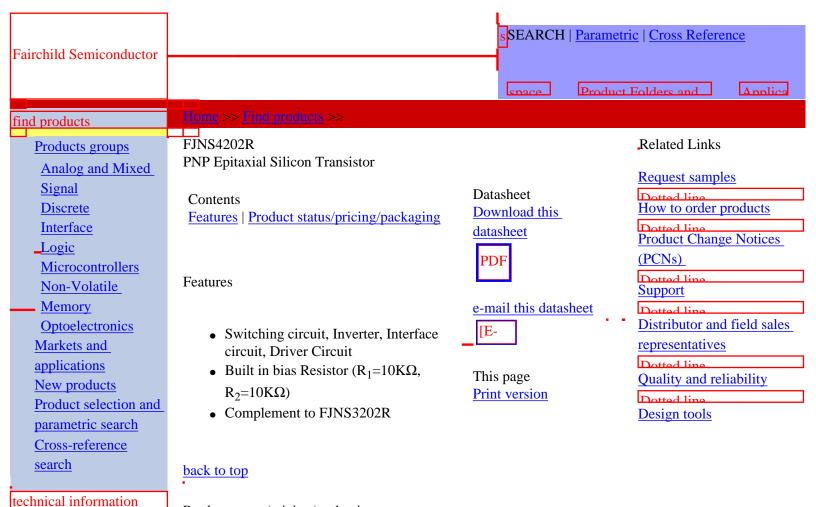
- 1. Life support devices or systems are devices or systems which, (a) are intended for surgical implant into the body, or (b) support or sustain life, or (c) whose failure to perform when properly used in accordance with instructions for use provided in the labeling, can be reasonably expected to result in significant injury to the user.
- 2. A critical component is any component of a life support device or system whose failure to perform can be reasonably expected to cause the failure of the life support device or system, or to affect its safety or effectiveness.

PRODUCT STATUS DEFINITIONS

Definition of Terms

Datasheet Identification	Product Status	Definition
Advance Information	Formative or In Design	This datasheet contains the design specifications for product development. Specifications may change in any manner without notice.
Preliminary	First Production	This datasheet contains preliminary data, and supplementary data will be published at a later date. Fairchild Semiconductor reserves the right to make changes at any time without notice in order to improve design.
No Identification Needed	Full Production	This datasheet contains final specifications. Fairchild Semiconductor reserves the right to make changes at any time without notice in order to improve design.
Obsolete	Not In Production	This datasheet contains specifications on a product that has been discontinued by Fairchild semiconductor. The datasheet is printed for reference information only.

©2002 Fairchild Semiconductor Corporation Rev. H7



Product status/pricing/packaging

buy products						
technical support	Product	Product status	Pricing*	Package type	Leads	Packing method
	FJNS4202RBU	Full Production	\$0.059	<u>TO-92S</u>	3	BULK
my Fairchild	FJNS4202RTA	Full Production	\$0.059	<u>TO-92S</u>	3	TAPE REEL
company	* 1 000 piaca Pudga	stary Prining	,	,		-

^{1,000} piece Budgetary Pricing

back to top

buy products

company

Home | Find products | Technical information | Buy products | Support | Company | Contact us | Site index | Privacy policy

© Copyright 2002 Fairchild Semiconductor