Old Company Name in Catalogs and Other Documents

On April 1st, 2010, NEC Electronics Corporation merged with Renesas Technology Corporation, and Renesas Electronics Corporation took over all the business of both companies. Therefore, although the old company name remains in this document, it is a valid Renesas Electronics document. We appreciate your understanding.

Renesas Electronics website: http://www.renesas.com

April 1st, 2010 Renesas Electronics Corporation

Issued by: Renesas Electronics Corporation (http://www.renesas.com)

Send any inquiries to http://www.renesas.com/inquiry.

Notice

- 1. All information included in this document is current as of the date this document is issued. Such information, however, is subject to change without any prior notice. Before purchasing or using any Renesas Electronics products listed herein, please confirm the latest product information with a Renesas Electronics sales office. Also, please pay regular and careful attention to additional and different information to be disclosed by Renesas Electronics such as that disclosed through our website.
- Renesas Electronics does not assume any liability for infringement of patents, copyrights, or other intellectual property rights of third parties by or arising from the use of Renesas Electronics products or technical information described in this document. No license, express, implied or otherwise, is granted hereby under any patents, copyrights or other intellectual property rights of Renesas Electronics or others.
- 3. You should not alter, modify, copy, or otherwise misappropriate any Renesas Electronics product, whether in whole or in part.
- 4. Descriptions of circuits, software and other related information in this document are provided only to illustrate the operation of semiconductor products and application examples. You are fully responsible for the incorporation of these circuits, software, and information in the design of your equipment. Renesas Electronics assumes no responsibility for any losses incurred by you or third parties arising from the use of these circuits, software, or information.
- 5. When exporting the products or technology described in this document, you should comply with the applicable export control laws and regulations and follow the procedures required by such laws and regulations. You should not use Renesas Electronics products or the technology described in this document for any purpose relating to military applications or use by the military, including but not limited to the development of weapons of mass destruction. Renesas Electronics products and technology may not be used for or incorporated into any products or systems whose manufacture, use, or sale is prohibited under any applicable domestic or foreign laws or regulations.
- 6. Renesas Electronics has used reasonable care in preparing the information included in this document, but Renesas Electronics does not warrant that such information is error free. Renesas Electronics assumes no liability whatsoever for any damages incurred by you resulting from errors in or omissions from the information included herein.
- 7. Renesas Electronics products are classified according to the following three quality grades: "Standard", "High Quality", and "Specific". The recommended applications for each Renesas Electronics product depends on the product's quality grade, as indicated below. You must check the quality grade of each Renesas Electronics product before using it in a particular application. You may not use any Renesas Electronics product for any application categorized as "Specific" without the prior written consent of Renesas Electronics. Further, you may not use any Renesas Electronics. Renesas Electronics shall not be in any way liable for any damages or losses incurred by you or third parties arising from the use of any Renesas Electronics product for an application categorized as "Specific" or for which the product is not intended where you have failed to obtain the prior written consent of Renesas Electronics. The quality grade of each Renesas Electronics product is "Standard" unless otherwise expressly specified in a Renesas Electronics data sheets or data books, etc.
 - "Standard": Computers; office equipment; communications equipment; test and measurement equipment; audio and visual equipment; home electronic appliances; machine tools; personal electronic equipment; and industrial robots.
 - "High Quality": Transportation equipment (automobiles, trains, ships, etc.); traffic control systems; anti-disaster systems; anticrime systems; safety equipment; and medical equipment not specifically designed for life support.
 - "Specific": Aircraft; aerospace equipment; submersible repeaters; nuclear reactor control systems; medical equipment or systems for life support (e.g. artificial life support devices or systems), surgical implantations, or healthcare intervention (e.g. excision, etc.), and any other applications or purposes that pose a direct threat to human life.
- 8. You should use the Renesas Electronics products described in this document within the range specified by Renesas Electronics, especially with respect to the maximum rating, operating supply voltage range, movement power voltage range, heat radiation characteristics, installation and other product characteristics. Renesas Electronics shall have no liability for malfunctions or damages arising out of the use of Renesas Electronics products beyond such specified ranges.
- 9. Although Renesas Electronics endeavors to improve the quality and reliability of its products, semiconductor products have specific characteristics such as the occurrence of failure at a certain rate and malfunctions under certain use conditions. Further, Renesas Electronics products are not subject to radiation resistance design. Please be sure to implement safety measures to guard them against the possibility of physical injury, and injury or damage caused by fire in the event of the failure of a Renesas Electronics product, such as safety design for hardware and software including but not limited to redundancy, fire control and malfunction prevention, appropriate treatment for aging degradation or any other appropriate measures. Because the evaluation of microcomputer software alone is very difficult, please evaluate the safety of the final products or system manufactured by you.
- 10. Please contact a Renesas Electronics sales office for details as to environmental matters such as the environmental compatibility of each Renesas Electronics product. Please use Renesas Electronics products in compliance with all applicable laws and regulations that regulate the inclusion or use of controlled substances, including without limitation, the EU RoHS Directive. Renesas Electronics assumes no liability for damages or losses occurring as a result of your noncompliance with applicable laws and regulations.
- 11. This document may not be reproduced or duplicated, in any form, in whole or in part, without prior written consent of Renesas Electronics.
- 12. Please contact a Renesas Electronics sales office if you have any questions regarding the information contained in this document or Renesas Electronics products, or if you have any other inquiries.
- (Note 1) "Renesas Electronics" as used in this document means Renesas Electronics Corporation and also includes its majorityowned subsidiaries.
- (Note 2) "Renesas Electronics product(s)" means any product developed or manufactured by or for Renesas Electronics.



M62342GP 8-Bit, 2-Channel D/A Converter (Buffered)

REJ03F0074-0300 Rev.3.00 Mar 25, 2008

Description

The M62342GP is a CMOS-structure semiconductor integrated circuit incorporating two 8-bit D/A converter channels with output buffer op-amps.

Serial data transfer type input can easily be used through a combination of three lines: DI, CLK, and LD.

Outputs incorporate buffer op-amps that have a drive capacity of 1 mA or above for both sink and source, and can operate over the entire voltage range from almost ground to V_{CC} (0 to 5 V), making peripheral elements unnecessary and enabling configuration of a system with few component parts.

This product is currently under development, and specifications and other details may be modified at a future date.

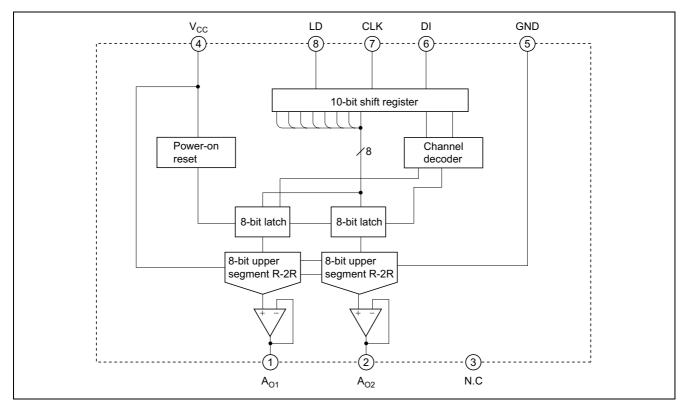
Features

- Data transfer format 10-bit serial data input type
- Output buffer op-amps Operable over entire voltage range from almost ground to V_{CC} (0 to 5 V)
- High output current capacity ±1 mA or higher

Application

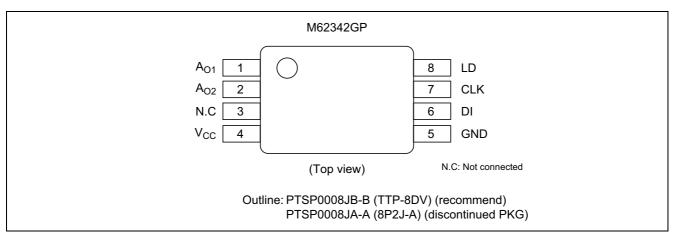
Signal gain setting and automatic adjustment in DSC, CTV, and display monitors, conversion from digital data to analog data in consumer and industrial products

Block Diagram



RENESAS

Pin Arrangement



Pin Description

Pin No.	Symbol	Function				
6	DI	Serial data input pin. Inputs serial data with a 10-bit data length.				
7	CLK	Serial clock input pin. Input signal from DI pin is input to 10-bit shift register at rise of shift clock.				
8	LD	Load pin. When "H" level is input to LD pin, value in 10-bit shift register is loaded into decoder and D/A output register.				
1	A _{O1}	8-bit resolution D/A converter output pins				
2	A _{O2}	(After power-on, all channels are reset and DAC data 00h is output.)				
3	N.C.	(Not connected)				
4	V _{CC}	Power supply voltage pin				
5	GND	GND pin				

Absolute Maximum Ratings

ltem	Symbol	Rated Value	Unit
Power supply voltage	V _{CC}	-0.3 to 7.0	V
Input voltage Vin		–0.3 to $V_{CC}\text{+}0.3 \leq 7.0$	V
Output voltage	Vo	–0.3 to $V_{CC}\text{+}0.3 \leq 7.0$	V
Internal power consumption	Pd	200	mW
Operating ambient temperature	Topr	-20 to +85	°C
Storage temperature	Tstg	-40 to +125	°C

Electrical Characteristics

(Unless specified otherwise, $V_{CC} = +5 \text{ V} \pm 10\%$, GND = 0 V, $Ta = -20^{\circ}C$ to $85^{\circ}C$)

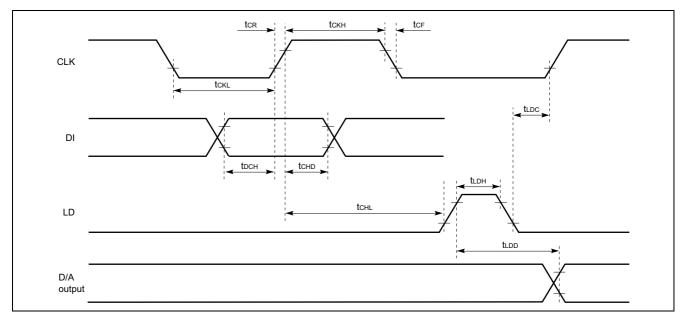
		Specification Values					
Item	Symbol	Min	Тур	Max	Unit	Test Conditions	
Power supply voltage	V _{CC}	2.7	5.0	5.5	V		
Power supply current	I _{CC}	_	0.7	2.5	mA	At CLK = 1 MHz operation, $I_{AO} = 0 \mu A$ D/A data: 6 Ah (at maximum current)	
			0.5	1.6		$DI = CLK = LD = GND, I_{AO} = 0 \ \mu A$	
Input leakage current	I _{ILK}	-10	_	10	μΑ	$V_{IN} = 0$ to V_{CC}	
Input voltage "L"	V _{IL}	0	_	0.2V _{CC}	V		
Input voltage "H"	V _{IH}	$0.5V_{CC}$	_	V _{CC}	V		
Buffer amp output	V _{AO}	0.1	—	V _{CC} -0.1	V	$I_{AO} = \pm 100 \ \mu A$	
voltage range		0.1	—	V _{CC} -0.2		$I_{AO} = \pm 500 \ \mu A$	
Buffer amp output drive range	I _{AO}	-1.0	—	1.0	mA	Upper saturation voltage = 0.3 V Lower saturation voltage = 0.2 V	
Differential nonlinearity error	S _{DL}	-1.0	—	1.0	LSB	$V_{CC} = 5.12 \text{ V} (20 \text{ mV/LSB})$ No load (I _{AO} = 0)	
Nonlinearity error	SL	-1.5	_	1.5	LSB]	
Zero point error	S _{ZERO}	-2.0	_	2.0	LSB		
Full-scale error	S _{FULL}	-2.0	_	2.0	LSB]	
Oscillation limit output capacitance	Co	—	_	0.1	μF		
Buffer amp output impedance	R _o	—	5.0	_	Ω		

AC Characteristics

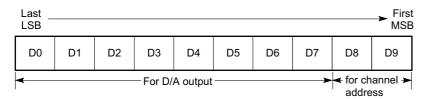
(Unless specified otherwise, $V_{CC} = +5 \text{ V} \pm 10\%$, GND = 0 V, Ta = -20°C to 85°C)

		Specification Values				
Item	Symbol	Min	Тур	Max	Unit	Test Conditions
Clock "L" pulse width	t _{CKL}	200	—	—	ns	
Clock "H" pulse width	t _{СКН}	200	—	—	ns	
Clock rise time	t _{CR}		—	200	ns	
Clock fall time	t _{CF}		_	200	ns	
Data setup time	t _{DCH}	30	_	_	ns	
Data hold time	t _{CHD}	60	_	_	ns	
Load setup time	t _{CHL}	200	_	_	ns	
Load hold time	t _{LDC}	100	_	_	ns	
Load "H" pulse width t _{LDH}		100	—	_	ns	
D-A output settling time t _{LDD}		_	_	300	μS	Until output reaches last 1/2 LSB

Timing Chart



Digital Data Format



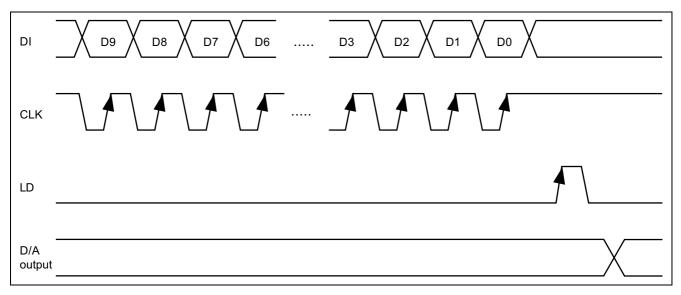
D/A Data

D0	D1	D2	D3	D4	D5	D6	D7	D-A output
0	0	0	0	0	0	0	0	V _{CC} /256×1
1	0	0	0	0	0	0	0	V _{CC} /256×2
0	1	0	0	0	0	0	0	V _{CC} /256×3
1	1	0	0	0	0	0	0	V _{CC} /256×4
•	•	•	•	•	•	•	•	•
•	•	•	•	•	•	•	•	•
0	1	1	1	1	1	1	1	V _{CC} /256×255
1	1	1	1	1	1	1	1	V _{CC} /256×256

Channel Select Data

D8	D9	Channel Selection
0	0	AO1 selected
1	0	AO2 selected
0	1	Don't care
1	1	Don't care

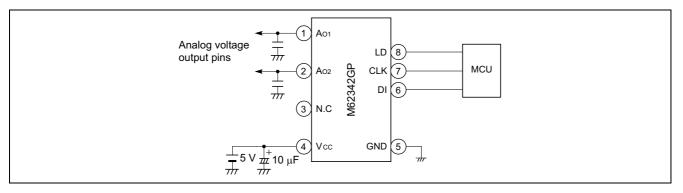
Data Timing Chart (Model)



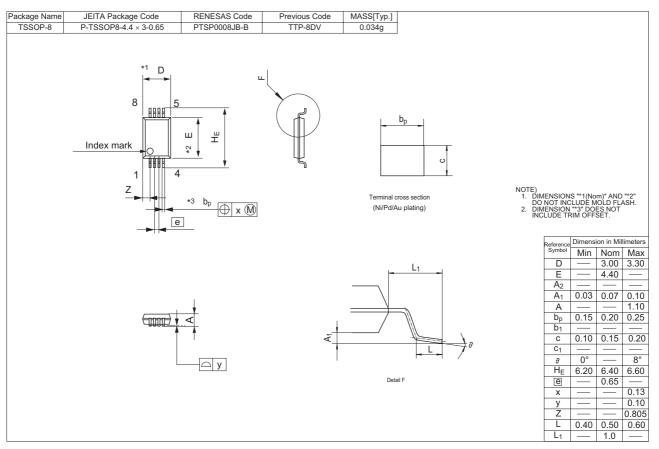
Usage Notes

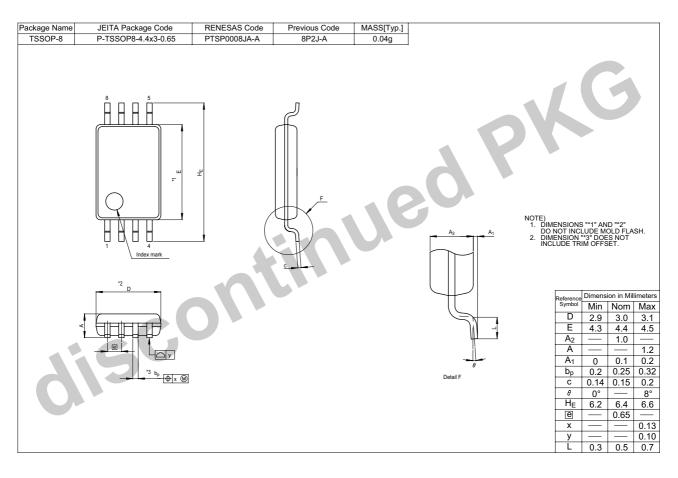
- 1. With this IC, D/A converter upper reference voltage setting is performed by means of the power supply voltage. If ripples or spikes are imposed on this pin, conversion accuracy may fall. When using this IC, a capacitor must be inserted between the power supply pin and GND in order to ensure stable D/A conversion.
- 2. The output buffer amps of this IC are highly tolerant of capacitive loads. Therefore, connecting capacitors (0.1 μ F max.) between the output pins and ground in order to eliminate jitter or noise due to output line wiring presents no problems whatever in terms of operation.

Sample Standard Application Circuit



Package Dimensions





RENESAS

RenesasTechnology Corp. sales Strategic Planning Div. Nippon Bldg., 2-6-2, Ohte-machi, Chiyoda-ku, Tokyo 100-0004, Japan

- Benesas lechnology Corp. sales Strategic Planning Div. Nippon Bldg., 2-6-2, Ohte-machi, Chiyoda-ku, Tokyo 100-0004, Japan
 Pines
 This document is provided for reference purposes only so that Renesas customers may select the appropriate Renesas products for their use. Renesas neither makes warranties or representations with respect to the accuracy or completeness of the information in this document.
 But not infinited to, product data. diagrams, charts, programs, algorithms, and application scule as the development of weapons of mass and regulations, and proceedures required by such laws and regulation.
 All information in this document, included in this document for the purpose of military application scuch as the development of weapons of mass and regulations, and proceedures required by such laws and regulations.
 All information included in this document, such as product data, diagrams, charts, programs, algorithms, and application carcuit examples, is current as of the data the discovered in this document, but Renesas as a such as a such as assumes and application is a the development of additional and different information in the data discovered in this document, but Renesas assumes no liability whatsover for any damages incurred as a such as such asses and the data discovered in this document, but Renesas assumes no liability whatsoverer for any damages incurred as a such as and technology described in this document, but Renesas assumes no liability whatsoverer for any damages incurred as a disclosed by Renesas assumes and applications. Renesas products are not electronic provided in the data disclosed through the explicitability of the total system before deciding about the applicability or otherwise in systems the failure or malfunction of which may cause a direct threatist on thrumation reliability what asses associated and rene incomation in the data disclosed through the explicitability and the disclosed through the emplicability of the masses astally



RENESAS SALES OFFICES

Refer to "http://www.renesas.com/en/network" for the latest and detailed information.

Renesas Technology America, Inc.

450 Holger Way, San Jose, CA 95134-1368, U.S.A Tel: <1> (408) 382-7500, Fax: <1> (408) 382-7501

Renesas Technology Europe Limited Dukes Meadow, Millboard Road, Bourne End, Buckinghamshire, SL8 5FH, U.K. Tel: <44> (1628) 585-100, Fax: <44> (1628) 585-900

Renesas Technology (Shanghai) Co., Ltd. Unit 204, 205, AZIACenter, No.1233 Lujiazui Ring Rd, Pudong District, Shanghai, China 200120 Tel: <86> (21) 5877-1818, Fax: <86> (21) 6887-7858/7898

Renesas Technology Hong Kong Ltd. 7th Floor, North Tower, World Finance Centre, Harbour City, Canton Road, Tsimshatsui, Kowloon, Hong Kong Tel: <852> 2265-6688, Fax: <852> 2377-3473

Renesas Technology Taiwan Co., Ltd. 10th Floor, No.99, Fushing North Road, Taipei, Taiwan Tel: <886> (2) 2715-2888, Fax: <886> (2) 3518-3399

Renesas Technology Singapore Pte. Ltd.

1 Harbour Front Avenue, #06-10, Keppel Bay Tower, Singapore 098632 Tel: <65> 6213-0200, Fax: <65> 6278-8001

Renesas Technology Korea Co., Ltd. Kukje Center Bldg. 18th Fl., 191, 2-ka, Hangang-ro, Yongsan-ku, Seoul 140-702, Korea Tel: <82> (2) 796-3115, Fax: <82> (2) 796-2145

Renesas Technology Malaysia Sdn. Bhd Unit 906, Block B, Menara Amcorp, Amcorp Trade Centre, No.18, Jln Persiaran Barat, 46050 Petaling Jaya, Selangor Darul Ehsan, Malaysia Tel: <603> 7955-9390, Fax: <603> 7955-9510

http://www.renesas.com