

FJPF13007 High Voltage Fast-Switching NPN Power Transistor

- High Voltage Capability
- · High Switching Speed
- Suitable for Electronic Ballast and Switching Mode Power Supply



Absolute Maximum Ratings $T_C = 25$ °C unless otherwise noted

Symbol	Parameter	Value	Units
V _{CBO}	Collector-Base Voltage	700	V
V _{CEO}	Collector-Emitter Voltage	400	V
V _{EBO}	Emitter-Base Voltage	9	V
I _C	Collector Current (DC)	8	А
I _{CP}	Collector Current (Pulse)	16	Α
I _B	Base Current	4	Α
P _C	Collector Dissipation (T _C = 25°C)	40	W
TJ	Junction Temperature	150	°C
T _{STG}	Storage Temperature	-65 ~ 150	°C

Electrical Characteristics $T_C = 25$ °C unless otherwise noted

Symbol	Parameter	Conditions	Min.	Тур.	Max	Units
BV _{CEO}	Collector-Emitter Breakdown Voltage	$I_C = 10 \text{mA}, I_B = 0$	400			V
I _{EBO}	Emitter Cut-off Current	$V_{EB} = 9V, I_{C} = 0$			1	μΑ
h _{FE1} h _{FE2}	DC Current Gain	$V_{CE} = 5V, I_{C} = 2A$ $V_{CE} = 5V, I_{C} = 5A$	8 5		60 30	
V _{CE(sat)}	Collector-Emitter Saturation Voltage	$I_C = 2A, I_B = 0.4A$ $I_C = 5A, I_B = 1A$ $I_C = 8A, I_B = 2A$			1.0 2.0 3.0	V V V
V _{BE(sat)}	Base-Emitter Saturation Voltage	$I_C = 2A, I_B = 0.4A$ $I_C = 5A, I_B = 1A$			1.2 1.6	V V
f _T	Current Gain Bandwidth Product	$V_{CE} = 10V, I_{C} = 0.5A$	4			MHz
C _{ob}	Output Capacitance	V _{CB} = 10V, f = 0.1MHz		110		pF
t _{ON}	Turn On Time	V _{CC} = 125V, I _C = 5A			1.6	μs
t _{STG}	Storge Time	$I_{B1} = -I_{B2} = 1A$ $R_1 = 25\Omega$			3.0	μs
t _F	Fall Time	11[- 2022			0.7	μs

^{*} Pulse Test: PW $\leq 300 \mu s, \ \text{Duty Cycle} \leq 2\%$

h_{FE} Classification

Classification	H1	H2
h _{FE1}	15 ~ 28	26 ~ 39

Typical Performance Characteristics

Figure 1. DC Current Gain

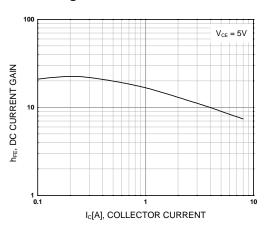


Figure 2. Saturation Voltage

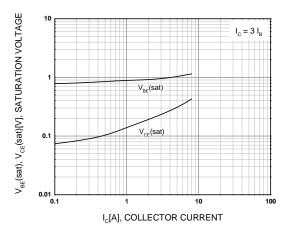


Figure 3. Collector Output Capacitance

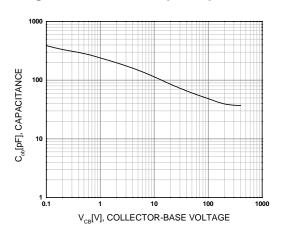


Figure 4. Turn On Time

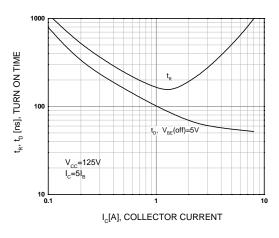


Figure 5. Turn Off Time

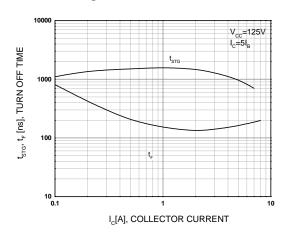
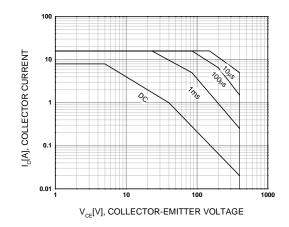


Figure 6. Forward Biased Safe Operating Area



Typical Performance Characteristics (Continued)

Figure 7. Reverse Biased Safe Operating Area

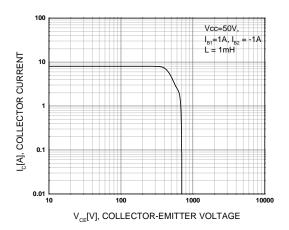
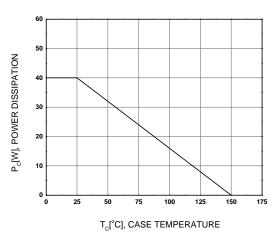
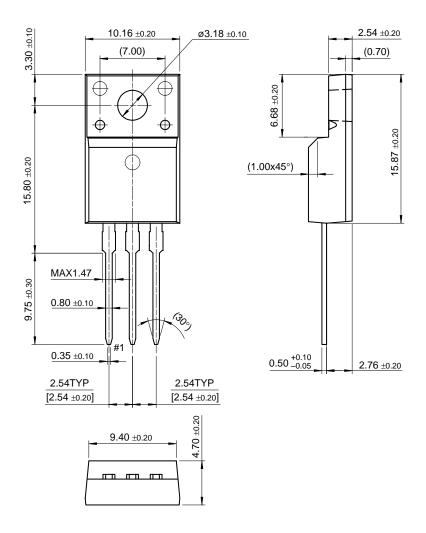


Figure 8. Power Derating



Mechanical Dimensions

TO-220F



Dimensions in Millimeters

TRADEMARKS

The following are registered and unregistered trademarks Fairchild Semiconductor owns or is authorized to use and is not intended to be an exhaustive list of all such trademarks.

ACEx™	FAST [®]	IntelliMAX™	POP™	SPM™
ActiveArray™	FASTr™	ISOPLANAR™	Power247™	Stealth™
Bottomless™	FPS™	LittleFET™	PowerEdge™	SuperFET™
CoolFET™	FRFET™	MICROCOUPLER™	PowerSaver™	SuperSOT™-3
CROSSVOLT™	GlobalOptoisolator™	MicroFET™	PowerTrench [®]	SuperSOT™-6
DOME™	GTO™	MicroPak™	QFET [®]	SuperSOT™-8
EcoSPARK™	HiSeC™	MICROWIRE™	QS™	SyncFET™
E ² CMOS™	I^2C^{TM}	MSX™	QT Optoelectronics™	TinyLogic [®]
EnSigna™	i-Lo™	MSXPro™	Quiet Series™	TINYOPTO™
FACT™	ImpliedDisconnect™	OCX TM	RapidConfigure™	TruTranslation™
FACT Quiet Series™		OCXPro™	RapidConnect™	UHC™
Across the board. Arou The Power Franchise® Programmable Active I		OPTOLOGIC [®] OPTOPLANAR™ PACMAN™	μSerDes™ SILENT SWITCHER [®] SMART START™	UltraFET [®] UniFET™ VCX™

DISCLAIMER

FAIRCHILD SEMICONDUCTOR RESERVES THE RIGHT TO MAKE CHANGES WITHOUT FURTHER NOTICE TO ANY PRODUCTS HEREIN TO IMPROVE RELIABILITY, FUNCTION OR DESIGN. FAIRCHILD DOES NOT ASSUME ANY LIABILITY ARISING OUT OF THE APPLICATION OR USE OF ANY PRODUCT OR CIRCUIT DESCRIBED HEREIN; NEITHER DOES IT CONVEY ANY LICENSE UNDER ITS PATENT RIGHTS, NOR THE RIGHTS OF OTHERS.

LIFE SUPPORT POLICY

FAIRCHILD'S PRODUCTS ARE NOT AUTHORIZED FOR USE AS CRITICAL COMPONENTS IN LIFE SUPPORT DEVICES OR SYSTEMS WITHOUT THE EXPRESS WRITTEN APPROVAL OF FAIRCHILD SEMICONDUCTOR CORPORATION. As used herein:

- 1. Life support devices or systems are devices or systems which, (a) are intended for surgical implant into the body, or (b) support or sustain life, or (c) whose failure to perform when properly used in accordance with instructions for use provided in the labeling, can be reasonably expected to result in significant injury to the user.
- 2. A critical component is any component of a life support device or system whose failure to perform can be reasonably expected to cause the failure of the life support device or system, or to affect its safety or effectiveness.


PRODUCT STATUS DEFINITIONS

Definition of Terms

Datasheet Identification	Product Status	Definition		
Advance Information Formative or In Design		This datasheet contains the design specifications for product development. Specifications may change in any manner without notice.		
Preliminary	First Production	This datasheet contains preliminary data, and supplementary data will be published at a later date. Fairchild Semiconductor reserves the right to make changes at any time without notice in order to improve design.		
No Identification Needed	Full Production	This datasheet contains final specifications. Fairchild Semiconductor reserves the right to make changes at any time without notice in order to improve design.		
Obsolete	Not In Production	This datasheet contains specifications on a product that has been discontinued by Fairchild semiconductor. The datasheet is printed for reference information only.		

Rev. I15





Home >> Find products >>

FJPF13007

NPN Silicon Transistor

Contents

- Features
- Product status/pricing/packaging
- Order Samples
- Qualification Support

Features

- High Voltage Capability
- High Speed Switching
- Suitable for Switching Regulator and Motor Control

back to top

Product status/pricing/packaging

BUY

BUY

Datasheet Download this datasheet



e-mail this datasheet



This page Print version

Related Links

Request samples How to order products **Product Change Notices** (PCNs) Support Sales support Quality and reliability Design center

Product	Product status	Pb-free Status	Pricing*	Package type	Leads	Packing method	Package Marking Convention**	
FJPF13007H2TTU	Full Production	Full Production	\$0.54	TO-220F	3		<u>Line 1:</u> \$Y (Fairchild logo) <u>Line 2:</u> &3 <u>Line 3:</u> J13007-2	
FJPF13007TU	Full Production	Full Production	\$0.54	TO-220F	3		<u>Line 1:</u> \$Y (Fairchild logo) <u>Line 2:</u> J13007 <u>Line 3:</u> &3	

^{*} Fairchild 1,000 piece Budgetary Pricing

Indicates product with Pb-free second-level interconnect. For more information click here.

Package marking information for product FJPF13007 is available. Click here for more information.

^{**} A sample button will appear if the part is available through Fairchild's on-line samples program. If there is no sample button, please contact a Fairchild distributor to obtain samples

back to top

Qualification Support

Click on a product for detailed qualification data

Product
FJPF13007H2TTU
FJPF13007TU

back to top

© 2007 Fairchild Semiconductor



Products | Design Center | Support | Company News | Investors | My Fairchild | Contact Us | Site Index | Privacy Policy | Site Terms & Conditions | Standard Terms & Conditions |