

KSE800/801/802/803

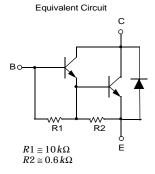
Monolithic Construction With Built-in Base-**Emitter Resistors**



NPN Epitaxial Silicon Darlington Transistor

Absolute Maximum Ratings T_C=25°C unless otherwise noted

Symbol	Paramete	Value	Units	
V _{CBO}	Collector- Base Voltage	: KSE800/801	60	V
		: KSE802/803	80	V
V _{CEO}	Collector-Emitter Voltage	: KSE800/801	60	V
		: KSE802/803	80	V
V _{EBO}	Emitter-Base Voltage		5	V
I _C	Collector Current		4	Α
I _B	Base Current		0.1	Α
P _C	Collector Dissipation (T _C =2	5°C)	40	W
TJ	Junction Temperature		150	°C
T _{STG}	Storage Temperature	•	- 55 ~ 150	°C



Electrical Characteristics $T_C=25^{\circ}C$ unless otherwise noted

Symbol	Parameter	Test Condition	Min.	Max.	Units
BV _{CEO}	Collector-Emitter Breakdown Voltag : KSE800/801 : KSE802/803	$I_{C} = 50 \text{mA}, I_{B} = 0$	60 80		V
I _{CEO}	Collector Cut-off Current : KSE800/801 : KSE802/803	V _{CE} = 60V, I _B = 0 V _{CE} = 80V, I _B = 0		100 100	μΑ μΑ
I _{CBO}	Collector Cut-off Current	V_{CB} = Rated BV_{CEO} , I_E = 0 V_{CB} = Rated BV_{CEO} , I_E = 0 T_C = 100°C		100 500	μA μA
I _{EBO}	Emitter Cut-off Current	$V_{BE} = 5V, I_{C} = 0$		2	mA
h _{FE}	DC Current Gain : KSE800/802 : KSE801/803 : ALL DEVICES	$V_{CE} = 3V, I_C = 1.5A$ $V_{CE} = 3V, I_C = 2A$ $V_{CE} = 3V, I_C = 4A$	750 750 100		
V _{CE} (sat)	Collector-Emitter Saturation Voltage : KSE800/802 : KSE801/803 : ALL DEVICES	$I_C = 1.5A, I_B = 30mA$ $I_C = 2A, I_B = 40mA$		2.5 2.8 3	V V V
V _{BE} (on)	Base-Emitter ON Voltage : KSE800/802 : KSE801/803 : ALL DEVICES	$V_{CE} = 3V, I_{C} = 1.5A$ $V_{CE} = 3V, I_{C} = 2A$ $V_{CE} = 3V, I_{C} = 4A$		2.5 2.5 3	V V V

Typical Characteristics

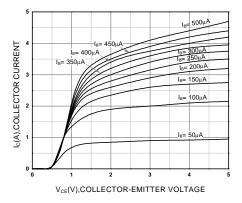


Figure 1. Static Characteristic

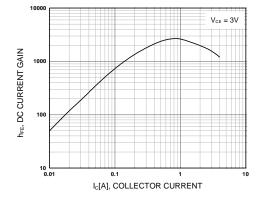


Figure 2. DC current Gain

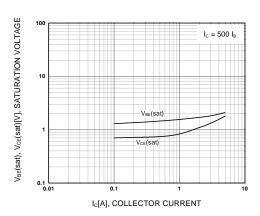


Figure 3. Collector-Emitter Saturation Voltage Base-Emitter Saturation Voltage

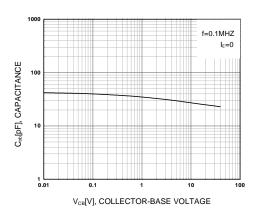


Figure 4. Collector Output Capacitance

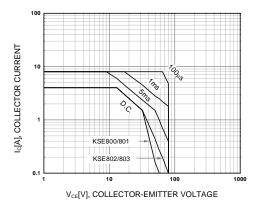


Figure 5. Safe Operating Area

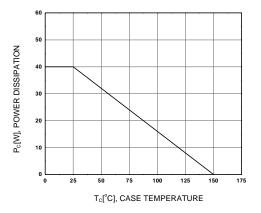
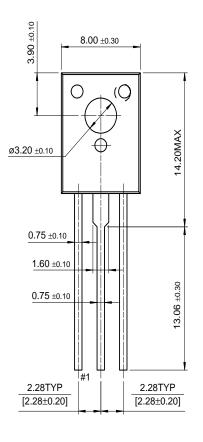


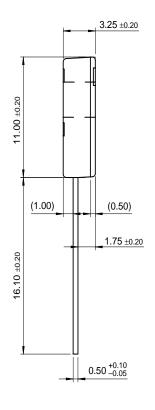
Figure 6. Power Derating

©2001 Fairchild Semiconductor Corporation Rev. A3, June 2001

Package Demensions

TO-126







Dimensions in Millimeters

TRADEMARKS

The following are registered and unregistered trademarks Fairchild Semiconductor owns or is authorized to use and is not intended to be an exhaustive list of all such trademarks.

ACEx™	FAST [®]	OPTOPLANAR™	STAR*POWER™
Bottomless™	FASTr™	PACMAN™	Stealth™
CoolFET™	FRFET™	POP™	SuperSOT™-3
$CROSSVOLT^{rM}$	GlobalOptoisolator™	Power247™	SuperSOT™-6
DenseTrench™	GTO™	PowerTrench [®]	SuperSOT™-8
DOME™	HiSeC™	QFET™	SyncFET™
EcoSPARK™	ISOPLANAR™	QS™	TruTranslation™
E ² CMOS™	LittleFET™	QT Optoelectronics™	TinyLogic™
EnSigna™	MicroFET™	Quiet Series™	UHC™
FACT™	MICROWIRE™	SLIENT SWITCHER®	UltraFET [®]
FACT Quiet Series™	OPTOLOGIC™	SMART START™	VCX™

STAR*POWER is used under license

DISCLAIMER

FAIRCHILD SEMICONDUCTOR RESERVES THE RIGHT TO MAKE CHANGES WITHOUT FURTHER NOTICE TO ANY PRODUCTS HEREIN TO IMPROVE RELIABILITY, FUNCTION OR DESIGN. FAIRCHILD DOES NOT ASSUME ANY LIABILITY ARISING OUT OF THE APPLICATION OR USE OF ANY PRODUCT OR CIRCUIT DESCRIBED HEREIN; NEITHER DOES IT CONVEY ANY LICENSE UNDER ITS PATENT RIGHTS, NOR THE RIGHTS OF OTHERS.

LIFE SUPPORT POLICY

FAIRCHILD'S PRODUCTS ARE NOT AUTHORIZED FOR USE AS CRITICAL COMPONENTS IN LIFE SUPPORT DEVICES OR SYSTEMS WITHOUT THE EXPRESS WRITTEN APPROVAL OF FAIRCHILD SEMICONDUCTOR CORPORATION.

As used herein:

- 1. Life support devices or systems are devices or systems which, (a) are intended for surgical implant into the body, or (b) support or sustain life, or (c) whose failure to perform when properly used in accordance with instructions for use provided in the labeling, can be reasonably expected to result in significant injury to the user.
- 2. A critical component is any component of a life support device or system whose failure to perform can be reasonably expected to cause the failure of the life support device or system, or to affect its safety or effectiveness.

PRODUCT STATUS DEFINITIONS

Definition of Terms

Datasheet Identification	Product Status	Definition	
Advance Information Formative or In Design		This datasheet contains the design specifications for product development. Specifications may change in any manner without notice.	
Preliminary	First Production	This datasheet contains preliminary data, and supplementary data will be published at a later date. Fairchild Semiconductor reserves the right to make changes at any time without notice in order to improve design.	
No Identification Needed	Full Production	This datasheet contains final specifications. Fairchild Semiconductor reserves the right to make changes at any time without notice in order to improve design.	
Obsolete	Not In Production	This datasheet contains specifications on a product that has been discontinued by Fairchild semiconductor. The datasheet is printed for reference information only.	

©2001 Fairchild Semiconductor Corporation Rev. H

Search:

Go

Home >> Find products >>

KSE800

NPN Epitaxial Silicon Darlington Transistor

Contents

Features

Qualification Support

- Applications
- Product status/pricing/packaging
- Order Samples

Features

- High DC Current Gain: h_{FF} = 750 (Min.) @ I_C = 1.5 and 2.0A DC
- Complement to KSE700/701/702/703

back to top

Applications

Monolithic Construction with Built-in Base-Emitter Resistors

back to top

Product status/pricing/packaging

BUY

BUY

Datasheet Download this datasheet



e-mail this datasheet



This page Print version

Related Links

Request samples

How to order products

Product Change Notices (PCNs)

Support

Sales support

Quality and reliability

Design center

Product	Product status	Pb-free Status	Pricing*	Package type	Leads	Packing method	Package Marking Convention**
KSE800S	Full Production	Full Production	\$0.255	<u>TO-126</u>	3	BULK	Line 1: \$Y (Fairchild logo) & 3 (3-Digit Date Code) Line 3: KSE800
KSE800STSSTU	Full Production	Full Production	\$0.255	<u>TO-126</u>	3	RAIL	Line 1: \$Y (Fairchild logo) & 3 (3-Digit Date Code) Line 3: KSE800
KSE800STU	Full Production		\$0.255	<u>TO-126</u>	3	RAIL	Line 1: \$Y (Fairchild logo) & 3 (3-Digit Date Code)

		<u>Line 3:</u> KSE800
Full Production		
T T G G G G G G G G G G G G G G G G G G		

^{*} Fairchild 1,000 piece Budgetary Pricing
** A sample button will appear if the part is available through Fairchild's on-line samples program. If there is no sample button, please contact a Fairchild distributor to obtain samples



Indicates product with Pb-free second-level interconnect. For more information click here.

Package marking information for product KSE800 is available. Click here for more information .

back to top

Qualification Support

Click on a product for detailed qualification data

Product
KSE800S
KSE800STSSTU
KSE800STU

back to top

© 2007 Fairchild Semiconductor



Products | Design Center | Support | Company News | Investors | My Fairchild | Contact Us | Site Index | Privacy Policy | Site Terms & Conditions | Standard Terms & Conditions |