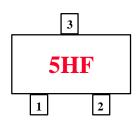


MMBD701

PACKAGE

SOT-23 TO-236AB (Low)



CONNECTION DIAGRAM



Schottky Barrier Diode

Sourced from Process GE

Absolute Maximum Ratings* TA = 25°C unless otherwise noted

Sym	Parameter	Value	Units
T _{stg}	Storage Temperature	-55 to +150	°С
T _J	Operating Junction Temperature	-55 to +125	οС
W _{iv}	Working Inverse Voltage	35	V
P _F	Forward Power Dissipation @ $T_A = 25^{\circ}C$	200	mW
	Derate above 25 ^o C	2.0	Mw/°C

^{*}These ratings are limiting values above which the serviceability of any semiconductor device may be impaired

ADVANCED INFORMATION ONLY NOT IN PRODUCTION

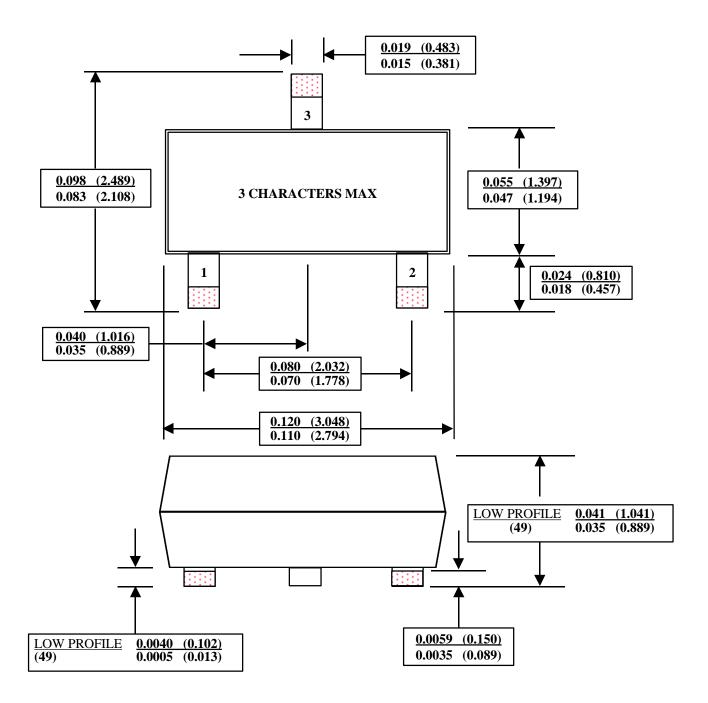
Electrical Characteristics TA

TA = 25°C unless otherwise noted

SYM	CHARACTERISTICS	MIN	MAX	UNITS	TEST CONDITIONS
B _V Breakdown Voltage		70		V	$I_R = 10 \text{ uA}$
I _R Reverse Leakage			200	nA	V _R = 35 V
V _F Forward Voltage			500 1.0	mV V	I _F = 1.0 mA I _F = 10 mA
C _⊤ Capacitance			1.0	pF	$V_{R} = 20 V$ f = 1.0 MHz

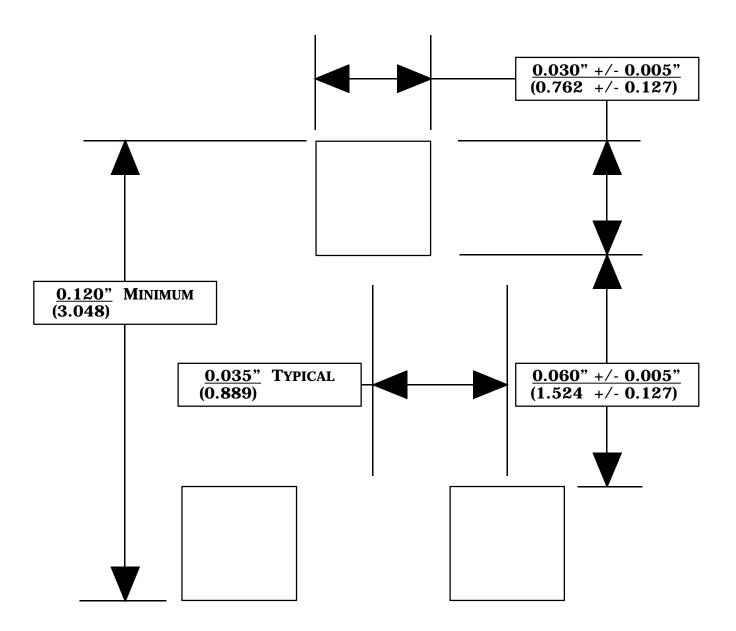
© 1997 Fairchild Semiconductor Corporation





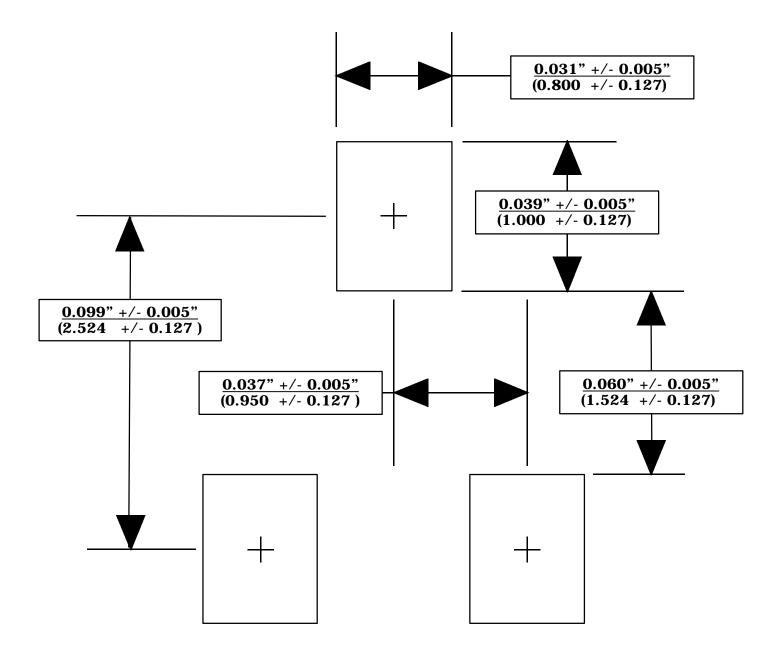






RECOMMENDED SOLDER PADS FOR SOT-23





RECOMMENDED SOLDER PADS
FOR
U.S. & European SOT-23
&
Japanese SC-59

TRADEMARKS

The following are registered and unregistered trademarks Fairchild Semiconductor owns or is authorized to use and is not intended to be an exhaustive list of all such trademarks.

FAST® ACEx™ OPTOPLANAR™ SuperSOT™-3 FASTr™ PACMAN™ SuperSOT™-6 Bottomless™ POPTM CoolFET™ FRFET™ SuperSOT™-8 CROSSVOLT™ SyncFET™ GlobalOptoisolator™ PowerTrench ® GTO^TM TinyLogic™ DenseTrench™ QFET™ UHC™ $HiSeC^{TM}$ QS^{TM} DOME™ EcoSPARK™ ISOPLANAR™ QT Optoelectronics™ UltraFET® VCX^{TM} E²CMOSTM LittleFET™ Quiet Series™

EnSigna™ MicroFET™ SILENT SWITCHER® FACT™ MICROWIRE™ SMART START™

FACT Quiet Series™ OPTOLOGIC™ Stealth™

DISCLAIMER

FAIRCHILD SEMICONDUCTOR RESERVES THE RIGHT TO MAKE CHANGES WITHOUT FURTHER NOTICE TO ANY PRODUCTS HEREIN TO IMPROVE RELIABILITY, FUNCTION OR DESIGN. FAIRCHILD DOES NOT ASSUME ANY LIABILITY ARISING OUT OF THE APPLICATION OR USE OF ANY PRODUCT OR CIRCUIT DESCRIBED HEREIN; NEITHER DOES IT CONVEY ANY LICENSE UNDER ITS PATENT RIGHTS, NOR THE RIGHTS OF OTHERS.

LIFE SUPPORT POLICY

FAIRCHILD'S PRODUCTS ARE NOT AUTHORIZED FOR USE AS CRITICAL COMPONENTS IN LIFE SUPPORT DEVICES OR SYSTEMS WITHOUT THE EXPRESS WRITTEN APPROVAL OF FAIRCHILD SEMICONDUCTOR CORPORATION. As used herein:

- 1. Life support devices or systems are devices or systems which, (a) are intended for surgical implant into the body, or (b) support or sustain life, or (c) whose failure to perform when properly used in accordance with instructions for use provided in the labeling, can be reasonably expected to result in significant injury to the user.
- A critical component is any component of a life support device or system whose failure to perform can be reasonably expected to cause the failure of the life support device or system, or to affect its safety or effectiveness.

PRODUCT STATUS DEFINITIONS

Definition of Terms

Datasheet Identification	Product Status	Definition
Advance Information	Formative or In Design	This datasheet contains the design specifications for product development. Specifications may change in any manner without notice.
Preliminary	First Production	This datasheet contains preliminary data, and supplementary data will be published at a later date. Fairchild Semiconductor reserves the right to make changes at any time without notice in order to improve design.
No Identification Needed	Full Production	This datasheet contains final specifications. Fairchild Semiconductor reserves the right to make changes at any time without notice in order to improve design.
Obsolete	Not In Production	This datasheet contains specifications on a product that has been discontinued by Fairchild semiconductor. The datasheet is printed for reference information only.