10 A, 200 V - 600 V Surface **Mount Ultrafast Rectifiers**

Features

- Very Low Profile: Typical Height of 1.1 mm
- Ultrafast Recovery Time
- Low Forward Voltage Drop
- Low Thermal Resistance
- Very Stable Operation at Industrial Temperature, 150°C
- RoHS Compliant
- Green Molding Compound as per IEC61249 Standard
- Lead Free in Compliance with EU RoHS 2011/65/EU Directive
- Industrial Device Qualified per AEC-Q101 Standards
- * See authorized use policy

MAXIMUM RATINGS

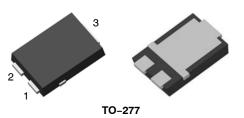
Parameter	Symbol	Value	Unit
Repetitive Peak Reverse Voltage FES10D FES10G FES10J	V_{RRM}	200 400 600	V
Average Forward Rectified Current	I _{F(AV)}	10	Α
Peak Forward Surge Current: 8.3 ms Single Half Sine–Wave Superimposed on Rated Load	I _{FSM}	150	A
Operating Junction Temperature Range	T_J	–55 to +175	°C
Storage Temperature Range	T _{STG}	–55 to +175	°C

Stresses exceeding those listed in the Maximum Ratings table may damage the device. If any of these limits are exceeded, device functionality should not be assumed, damage may occur and reliability may be affected.



ON Semiconductor®

www.onsemi.com

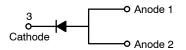


3 LEAD CASE 340BQ

MARKING DIAGRAM



= Assembly Location = Year = Work Week WW = D. G or J



ORDERING INFORMATION

See detailed ordering and shipping information on page 6 of this data sheet.

THERMAL CHARACTERISTICS (Values are at $T_A = 25^{\circ}C$ unless otherwise noted) (Note 1)

Parameter	Symbol	Value	Unit
Thermal Characteristics, Junction-to-Lead, Thermocouple Soldered to Cathode	$\Psi_{\sf JL}$	6	°C/W
Thermal Resistance, Junction-to-Ambient	$R_{\theta JA}$	100	°C/W

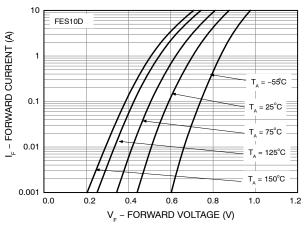
^{1.} Per JESD51-3 Recommended Thermal Test Board.

ELECTRICAL CHARACTERISTICS (Values are at $T_A = 25^{\circ}C$ unless otherwise noted)

			Value			
Symbol	Parameter	Conditions	FES10D	FES10G	FES10J	Unit
V _F		I _F = 10 A	0.95	1.20	1.80	V
Volta	Voltage (Note 2)	I _F = 10 A, T _J = 125°C	0.86	1.00	-	1
I _R Maximum Reverse Current at Rated V _R		T _J = 25°C	5		μΑ	
		T _J = 125°C	250	500		1
CJ	Typical Junction Capacitance	V _R = 4 V, f = 1 MHz	140		pF	
T _{rr}	Typical Reverse Recovery Time	I _F = 0.5 A, I _R = 1 A, I _{RR} = 0.25 A	30		ns	
		$I_F = 1 \text{ A, di/dt} = 50 \text{ A/}\mu\text{s, V}_R = 30 \text{ A}$	40		1	

Product parametric performance is indicated in the Electrical Characteristics for the listed test conditions, unless otherwise noted. Product performance may not be indicated by the Electrical Characteristics if operated under different conditions. 2. Pulse test with PW = 300 μ s, 1% duty cycle

TYPICAL CHARACTERISTICS



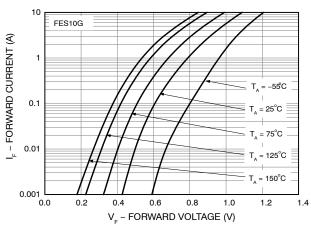
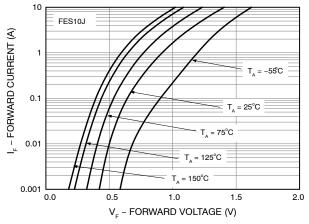


Fig 1. Typical Forward Characteristics for FES10D

Fig 2. Typical Forward Characteristics for FES10G



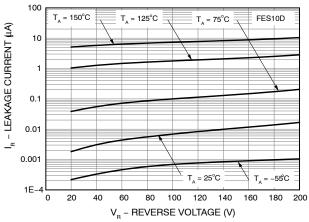
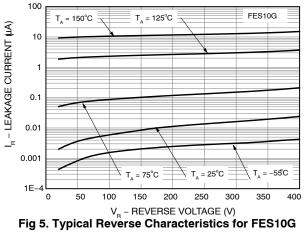


Fig 3. Typical Forward Characteristics for FES10J

Fig 4. Typical Reverse Characteristics for FES10D



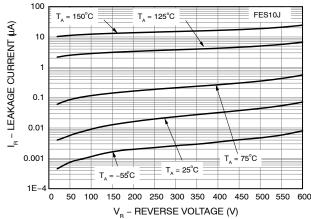


Fig 6. Typical Reverse Characteristics for FES10J

TYPICAL CHARACTERISTICS

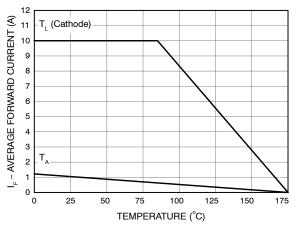


Fig 7. Forward Current Derating Curve

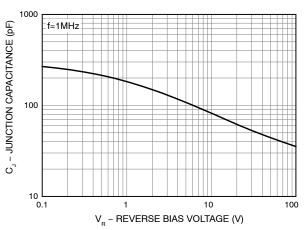
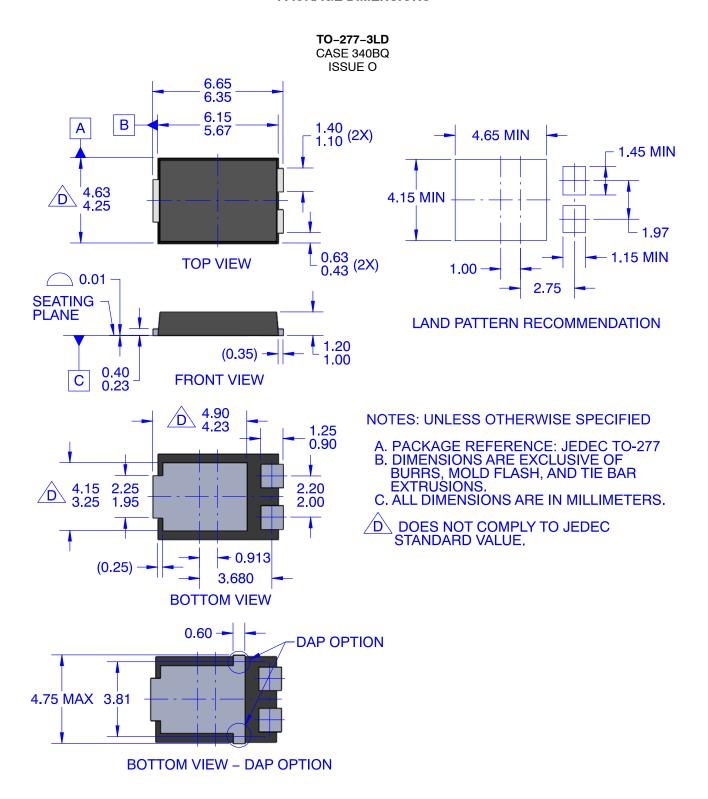


Fig 8. Typical Junction Capacitance

PACKAGE DIMENSIONS



ORDERING INFORMATION

Part Number	Top Mark	Package	Packing Method
FES10D	FES10D	TO-277 3L (with DAP Option only)	Tape & Reel
FES10G	FES10G	TO-277 3L (with DAP Option only)	Tape & Reel
FES10J	FES10J	TO-277 3L (with DAP Option only)	Tape & Reel

ON Semiconductor and (III) are trademarks of Semiconductor Components Industries, LLC dba ON Semiconductor or its subsidiaries in the United States and/or other countries. ON Semiconductor owns the rights to a number of patents, trademarks, copyrights, trade secrets, and other intellectual property. A listing of ON Semiconductor's product/patent coverage may be accessed at www.onsemi.com/site/pdf/Patent-Marking.pdf. ON Semiconductor reserves the right to make changes without further notice to any products herein. ON Semiconductor makes no warranty, representation or guarantee regarding the suitability of its products for any particular purpose, nor does ON Semiconductor assume any liability arising out of the application or use of any product or circuit, and specifically disclaims any and all liability, including without limitation special, consequential or incidental damages. Buyer is responsible for its products and applications using ON Semiconductor products, including compliance with all laws, regulations and safety requirements or standards, regardless of any support or applications information provided by ON Semiconductor, "Typical" parameters which may be provided in ON Semiconductor data sheets and/or specifications can and do vary in different applications and actual performance may vary over time. All operating parameters, including "Typicals" must be validated for each customer application by customer's technical experts. ON Semiconductor does not convey any license under its patent rights nor the rights of others. ON Semiconductor products are not designed, intended, or authorized for use as a critical component in life support systems or any FDA Class 3 medical devices or medical devices with a same or similar classification in a foreign jurisdiction or any devices intended for implantation in the human body. Should Buyer purchase or use ON Semiconductor products for any such unintended or unauthorized application, Buyer shall indemnify and hold ON Semiconductor and its officers, employees, subsidiaries, affiliates, and distributors harmless against all claims, costs, damages, and expenses, and reasonable attorney fees arising out of, directly or indirectly, any claim of personal injury or death associated with such unintended or unauthorized use, even if such claim alleges that ON Semiconductor was negligent regarding the design or manufacture of the part. ON Semiconductor is an Equal Opportunity/Affirmative Action Employer. This literature is subject to all applicable copyright laws and is not for resale in any manner.

PUBLICATION ORDERING INFORMATION

LITERATURE FULFILLMENT:

Literature Distribution Center for ON Semiconductor 19521 E. 32nd Pkwy, Aurora, Colorado 80011 USA Phone: 303-675-2175 or 800-344-3860 Toll Free USA/Canada Fax: 303-675-2176 or 800-344-3867 Toll Free USA/Canada Email: orderlit@onsemi.com

N. American Technical Support: 800-282-9855 Toll Free

Europe, Middle East and Africa Technical Support: Phone: 421 33 790 2910

ON Semiconductor Website: www.onsemi.com

Order Literature: http://www.onsemi.com/orderlit

For additional information, please contact your local Sales Representative