National Semiconductor is now part of Texas Instruments.

Search http://www.ti.com/ for the latest technical information and details on our current products and services.

April 1998

LM123/LM323A/LM323 3-Amp, 5-Volt Positive Regulator

General Description

The LM123 is a three-terminal positive regulator with a preset 5V output and a load driving capability of 3 amps. New circuit design and processing techniques are used to provide the high output current without sacrificing the regulation characteristics of lower current devices.

The LM323A offers improved precision over the standard LM323. Parameters with tightened specifications include output voltage tolerance, line regulation, and load regulation.

The 3 amp regulator is virtually blowout proof. Current limiting, power limiting, and thermal shutdown provide the same high level of reliability obtained with these techniques in the LM109 1 amp regulator.

No external components are required for operation of the LM123. If the device is more than 4 inches from the filter capacitor, however, a 1 μF solid tantalum capacitor should be used on the input. A 0.1 μF or larger capacitor may be used on the output to reduce load transient spikes created by fast switching digital logic, or to swamp out stray load capacitance

An overall worst case specification for the combined effects of input voltage, load currents, ambient temperature, and power dissipation ensure that the LM123 will perform satisfactorily as a system element.

For applications requiring other voltages, see LM150 series adjustable regulator data sheet.

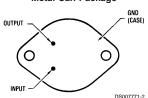
Operation is guaranteed over the junction temperature range -55°C to +150°C for LM123, -40°C to +125°C for LM323A, and 0°C to +125°C for LM323. A hermetic TO-3 package is used for high reliability and low thermal resistance.

Features

- Guaranteed 1% initial accuracy (A version)
- 3 amp output current
- Internal current and thermal limiting
- 0.01Ω typical output impedance
- 7.5V minimum input voltage
- 30W power dissipation
- P+ Product Enhancement tested

Connection Diagram

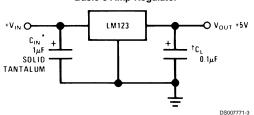
Metal Can Package



Order Number LM123K STEEL, LM323AK STEEL or LM323K STEEL
See NS Package Number K02A
Order Number LM123K/883
See NS Package Number K02C

Typical Applications

Basic 3 Amp Regulator



*Required if LM123 is more than 4" from filter capacitor.
†Regulator is stable with no load capacitor into resistive loads.

Absolute Maximum Ratings (Note 1)

If Military/Aerospace specified devices are required, please contact the National Semiconductor Sales Office/ Distributors for availability and specifications.

(Note 5)

Input Voltage 20V Power Dissipation Internally Limited

Operating Junction Temperature Range

Lead Temperature (Soldering, 10 sec.)

ESD Tolerance (Note 5)

-03 C to 4730 C

300°C

2000V

LM123 Electrical Characteristics (Note 2)

Parameter	Conditions		LM123			
		Min	Тур	Max	1	
Output Voltage	$T_j = 25^{\circ}C$	4.7	5	5.3	V	
	$V_{IN} = 7.5V, I_{OUT} = 0A$					
	7.5V ≤ V _{IN} ≤ 15V	4.6		5.4	V	
	0A ≤ I _{OUT} ≤ 3A, P ≤ 30W					
Line Regulation (Note 4)	T _j = 25°C		5	25	mV	
	$7.5V \le V_{IN} \le 15V$					
Load Regulation (Note 4)	$T_j = 25^{\circ}C, V_{IN} = 7.5V,$		25	100	mV	
	0A ≤ I _{OUT} ≤ 3A					
Quiescent Current	$7.5V \le V_{IN} \le 15V$,		12	20	mA	
	0A ≤ I _{OUT} ≤ 3A					
Output Noise Voltage	$T_j = 25^{\circ}C$		40		μVrms	
	10 Hz ≤ f ≤ 100 kHz					
Short Circuit Current Limit	$T_j = 25^{\circ}C$					
	V _{IN} = 15V		3	4.5	Α	
	V _{IN} = 7.5V		4	5	А	
Long Term Stability				35	mV	
Thermal Resistance Junction to Case (Note 3)			2		°C/W	

LM323A/LM323 Electrical Characteristics (Note 2)

Parameter	Conditions	LM323A			LM323			Units
		Min	Тур	Max	Min	Тур	Max	
Output Voltage	$T_j = 25^{\circ}C$	4.95	5	5.05	4.8	5	5.2	V
	$V_{IN} = 7.5V, I_{OUT} = 0A$							
	$7.5V \le V_{IN} \le 15V$	4.85		5.15	4.75		5.25	V
	$0A \le I_{OUT} \le 3A, P \le 30W$							
Line Regulation (Note 4)	$T_j = 25^{\circ}C$		5	10		5	25	mV
	$7.5V \le V_{IN} \le 15V$							
Load Regulation (Note 4)	$T_j = 25^{\circ}C, V_{IN} = 7.5V,$		25	50		25	100	mV
	$0A \le I_{OUT} \le 3A$							
Quiescent Current	$7.5V \le V_{IN} \le 15V$,		12	20		12	20	mA
	$0A \le I_{OUT} \le 3A$							
Output Noise Voltage	$T_j = 25^{\circ}C$		40			40		μVrms
	10 Hz ≤ f ≤ 100 kHz							
Short Circuit Current Limit	T _j = 25°C							
	V _{IN} = 15V		3	4.5		3	4.5	Α
	V _{IN} = 7.5V		4	6		4	5	Α
Long Term Stability				35			35	mV
Thermal Resistance Junction to Case (Note 3)			2			2		°C/W

www.national.com

LM323A/LM323 Electrical Characteristics (Note 2) (Continued)

Note 1: "Absolute Maximum Ratings" indicate limits beyond which damage to the device may occur. Operating Ratings indicate conditions for which the device is functional, but do not guarantee specific performance limits.

Note 2: Unless otherwise noted, specifications apply for $-55^{\circ}\text{C} \le T_j \le +150^{\circ}\text{C}$ for the LM123, $-40^{\circ}\text{C} \le T_j \le +125^{\circ}\text{C}$ for the LM323A, and $0^{\circ}\text{C} \le T_j \le +125^{\circ}\text{C}$ for the LM323. Although power dissipation is internally limited, specifications apply only for P \le 30W.

Note 3: Without a heat sink, the thermal resistance of the TO-3 package is about 35°C/W. With a heat sink, the effective thermal resistance can only approach the specified values of 2°C/W, depending on the efficiency of the heat sink.

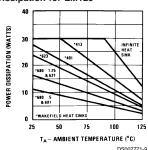
Note 4: Load and line regulation are specified at constant junction temperature. Pulse testing is required with a pulse width ≤ 1 ms and a duty cycle ≤ 5%.

Note 5: Refer to RETS123K drawing for LM123K military specifications.

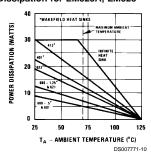
Note 6: Human body model, 1.5 k Ω in series with 100 pF.

Typical Performance Characteristics

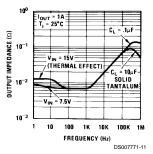
Maximum Average Power Dissipation for LM123



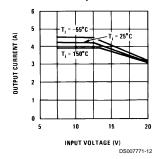
Maximum Average Power Dissipation for LM323A, LM323



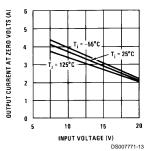
Output Impedance



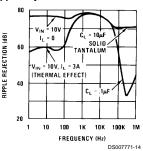
Peak Available Output Current



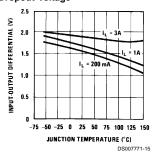
Short Circuit Current



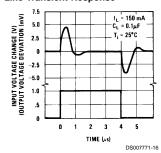
Ripple Rejection



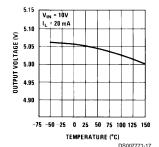
Dropout Voltage



Line Transient Response

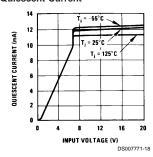


Output Voltage

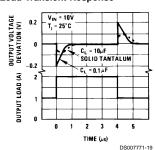


Typical Performance Characteristics (Continued)

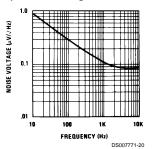
Quiescent Current



Load Transient Response

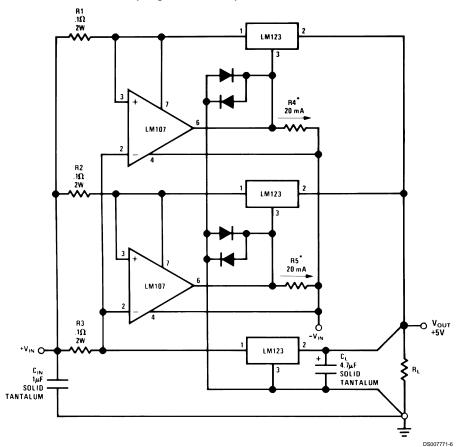


Output Noise Voltage



Typical Applications

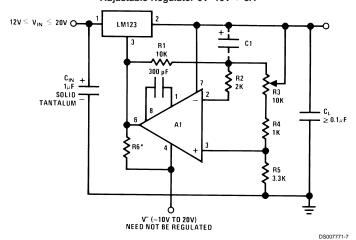
10 Amp Regulator with Complete Overload Protection



*Select for 20 mA Current from Unregulated Negative Supply

Typical Applications (Continued)

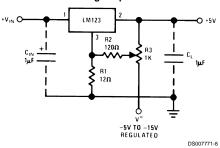
Adjustable Regulator 0V-10V @ 3A



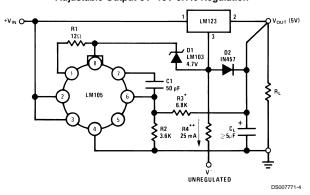
*R6 =
$$\frac{V^{-}}{10m^{4}}$$

 $\rm A_1-LM101A$ $\rm C_1-2~\mu F$ Optional — Improves Ripple Rejection, Noise, and Transient Response

Trimming Output to 5V

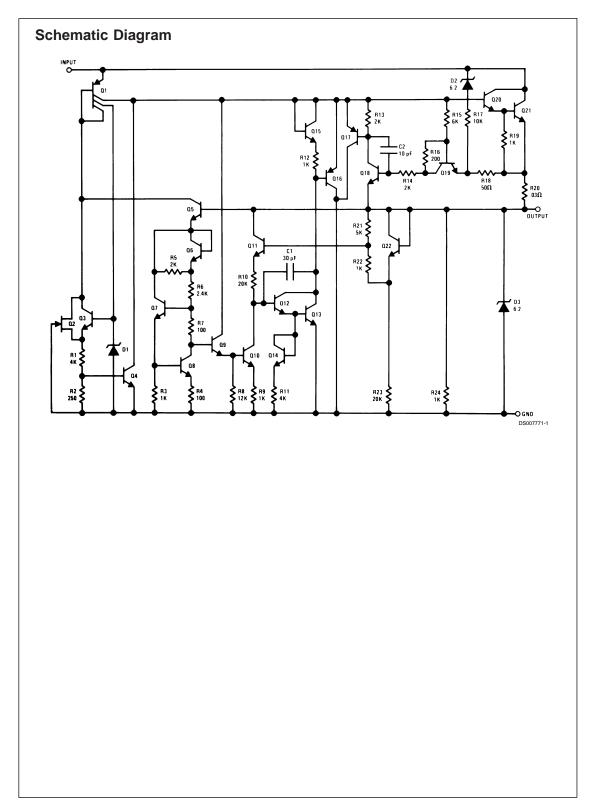


Adjustable Output 5V-10V 0.1% Regulation

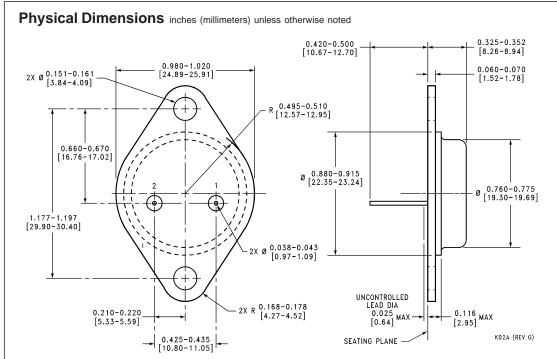


*Select to Set Output Voltage

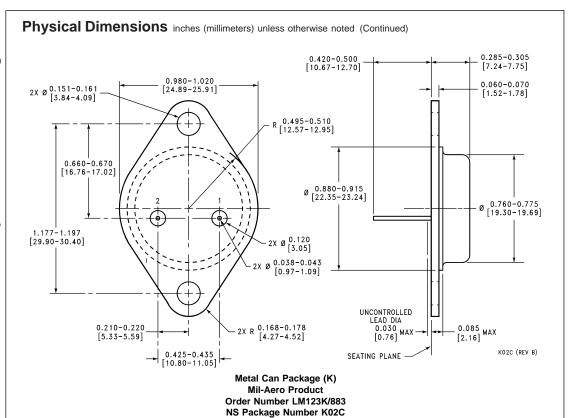
**Select to Draw 25 mA from V-



www.national.com



Metal Can Package (K)
Order Number LM123K STEEL, LM323AK STEEL or LM323K STEEL
NS Package Number K02A



LIFE SUPPORT POLICY

NATIONAL'S PRODUCTS ARE NOT AUTHORIZED FOR USE AS CRITICAL COMPONENTS IN LIFE SUPPORT DEVICES OR SYSTEMS WITHOUT THE EXPRESS WRITTEN APPROVAL OF THE PRESIDENT AND GENERAL COUNSEL OF NATIONAL SEMICONDUCTOR CORPORATION. As used herein:

- 1. Life support devices or systems are devices or systems which, (a) are intended for surgical implant into the body, or (b) support or sustain life, and whose failure to perform when properly used in accordance with instructions for use provided in the labeling, can be reasonably expected to result in a significant injury to the user.
- 2. A critical component is any component of a life support device or system whose failure to perform can be reasonably expected to cause the failure of the life support device or system, or to affect its safety or effectiveness.



National Semiconductor Corporation

Tel: 1-800-272-9959 Fax: 1-800-737-7018 Email: support@nsc.com

www.national.com

National Semiconductor Europe

Fax: +49 (0) 1 80-530 85 86

Fax: +49 (0) 1 80-530 85 86
Email: europe.support@nsc.com
Deutsch Tel: +49 (0) 1 80-530 85 85
English Tel: +49 (0) 1 80-532 78 32
Français Tel: +49 (0) 1 80-532 93 58
Italiano Tel: +49 (0) 1 80-534 16 80

National Semiconductor Asia Pacific Customer Response Group Tel: 65-2544466 Fax: 65-2504466

Tel: 81-3-5639-7560 Fax: 81-3-5639-7507 Email: sea.support@nsc.com

National Semiconductor

Japan Ltd.

Samples

Package

<u>Products > Analog - Regulators > Linear Regulators - Standard/NPN > Positive Voltage - Fixed > LM323</u>

LM323 Product Folder

3-Amp, 5-Volt Positive Regulator

General

<u>Description</u>	<u>Features</u>	<u>Datasheet</u>	<u>& Models</u>	<u>& Pricing</u>
Parametric Table		Paramet	ric Table	
Multiple Output Capability	No	Input Vo	oltage, max (Volt)	20
On/Off Pin	No	Output (Current, max	3000 mA
Error Flag	-	Watchdo	og	-
Input Voltage, min (Volt)	7.	50 Output V	Voltage (Volt)	5

Datasheet

Title	Size in Kbytes		Viev	v Online	Download	Receive via Email
LM123 LM323A LM323 3-Amp, 5- Volt Positive Regulator	203 Kbytes	23-Jun-99	<u>View</u>	Online	Download	Receive via Email

If you have trouble printing or viewing PDF file(s), see Printing Problems.

Package Availability, Models, Samples & Pricing

Part Number	Pack	Package		kage Models Samples & Status Electronic		Budgetary Pricing		Std Pack	<u>Package</u>		
	Туре	Pins	MSL	Status	SPICE	IBIS	Orders	Qty	\$US each	Size	<u>Marking</u>
LM323K STEEL	<u>TO-3</u>	3	MSL	Full production	N/A	N/A	Buy Now	1K+	\$1.7100	tray of 50	[logo]¢Z¢2¢T LM323K STEEL
LM323 MDC		<u>Die</u>	,	Full production	N/A	N/A	Samples			tray of N/A	-
LM323 MWC	2	Wafer		Full production	N/A	N/A				wafer jar of N/A	-

General Description

The LM123 is a three-terminal positive regulator with a preset 5V output and a load driving capability of 3 amps. New circuit design and processing techniques are used to provide the high output current without sacrificing the regulation characteristics of lower current devices.

The LM323A offers improved precision over the standard LM323. Parameters with tightened specifications include output voltage tolerance, line regulation, and load regulation.

The 3 amp regulator is virtually blowout proof. Current limiting, power limiting, and thermal shutdown provide the same high level of reliability obtained with these techniques in the LM109 1 amp regulator.

No external components are required for operation of the LM123. If the device is more than 4 inches from the filter capacitor, however, a 1 μF solid tantalum capacitor should be used on the input. A 0.1 μF or larger capacitor may be used on the output to reduce load transient spikes created by fast switching digital logic, or to swamp out stray load capacitance.

An overall worst case specification for the combined effects of input voltage, load currents, ambient temperature, and power dissipation ensure that the LM123 will perform satisfactorily as a system element.

For applications requiring other voltages, see LM150 series adjustable regulator data sheet.

Operation is guaranteed over the junction temperature range -55° C to $+150^{\circ}$ C for LM123, -40° C to $+125^{\circ}$ C for LM323A, and 0° C to $+125^{\circ}$ C for LM323. A hermetic TO-3 package is used for high reliability and low thermal resistance.

Features

- Guaranteed 1% initial accuracy (A version)
- 3 amp output current
- Internal current and thermal limiting
- 0.01 Ohm typical output impedance
- 7.5V minimum input voltage
- 30W power dissipation
- P+ Product Enhancement tested

[Information as of 5-Aug-2002]

Search					
	<u>Design</u>	Purchasing	Quality	Company	Home

About Languages . Website Guide . About "Cookies" . National is QS 9000 Certified . Privacy/Security Statement .

Contact Us . Site Terms & Conditions of Use . Copyright 2002 © National Semiconductor Corporation . My Preferences .

Feedback