April 2007



SEMICONDUCTOR

FFPF10H60S Hyperfast 2 Rectifier

Features

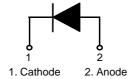
- High Speed Switching (t_{rr}=25ns(Typ.) @ I_F=10A)
- High Reverse Voltage and High Reliability
- Avalanche Energy Rated
- Low Forward Voltage(V_F=2.1V(Typ.) @ I_F=10A)

Applications

- General Purpose
- Switching Mode Power Supply
- · Free-wheeling diode for motor application
- Power switching circuits

Pin Assignments





10A, 600V Hyperfast 2 Rectifier

struction.

tors.

The FFPF10H60S is hyperfast2 rectifier (t_{rr} =25ns(Typ.) @ I_F=10A). it has half the recovery time of ultrafast rectifier and is

silicon nitride passivated ion-implanted epitaxial planar con-

This device is intended for use as freewheeling/clamping rectifiers in a variety of switching power supplies and other power

swithching applications. Its low stored charge and hyperfast soft recovery minimize ringing and electrical noise in many power

switching circuits reducing power loss in the switching transis-

1. Cathode 2. Anode

Absolute Maximum Ratings T_C = 25°C unless otherwise noted

| Symbol | Parameter | Value | Units |
|----------------------------------|---|--------------|-------|
| V _{RRM} | Peak Repetitive Reverse Voltage | 600 | V |
| V _{RWM} | Working Peak Reverse Voltage | 600 | V |
| V _R | DC Blocking Voltage | 600 | V |
| I _{F(AV)} | Average Rectified Forward Current @ $T_C = 85 \degree C$ | 10 | А |
| I _{FSM} | Non-repetitive Peak Surge Current 60Hz Single Half-Sine Wave | 100 | А |
| T _{J,} T _{STG} | Operating Junction and Storage Temperature | - 65 to +150 | °C |

Thermal Characteristics T_C = 25°C unless otherwise noted

| Symbol | Parameter | Мах | Units |
|-----------------------|--|-----|-------|
| $R_{	extsf{	heta}JC}$ | Maximum Thermal Resistance, Junction to Case | 3.4 | °C/W |

Package Marking and Ordering Information

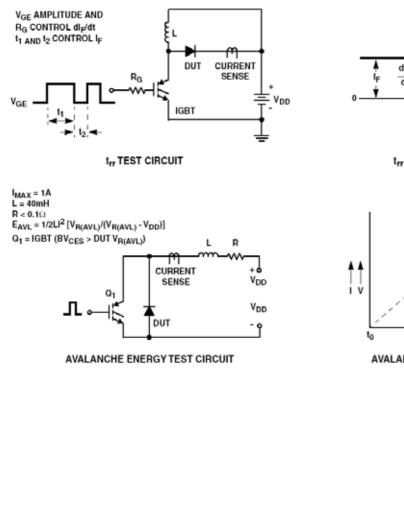
| F10H60S FFPF10H60STU TO-220F - 50 | Device Mark | ing [| Device | Package | Reel Size | Tape W | /idth | Quantity |
|-----------------------------------|-------------|-------|-----------|---------|-----------|--------|-------|----------|
| | F10H60S | FFP | T10H60STU | TO-220F | - | - | | 50 |


| Parameter | Conditions | | Min. | Тур. | Max | Units |
|---|---|---|-------------|-----------------|---------------|----------------|
| V _{FM} ¹ | I _F = 10A I _F = 10A | T _C = 25 °C T _C = 125 °C | - | 2.1 | 2.5 2.2 | V V |
| I _{RM} ¹ | $V_{R} = 600V$ $V_{R} = 600V$ | T _C = 25 °C T _C = 125 °C | - | - | 1 2 | mA mA |
| t _{rr} | $ I_{F} = 1A, di/dt = 100A/\mu s, V_{CC} = 30V \\ I_{F} = 10A, di/dt = 50A/\mu s, V_{CC} = 390V \\ I_{F} = 10A, di/dt = 200A/\mu s, V_{CC} = 390V $ | $T_{C} = 25 °C$ $T_{C} = 25 °C$ $T_{C} = 25 °C$ $T_{C} = 25 °C$ | - - - | - 25 21 | 35 40 - | ns ns ns |
| t _a t _b Q _{rr} | I _F =10A, di/dt = 50A/μs, V _{CC} = 390V | $T_{C} = 25 °C$ $T_{C} = 25 °C$ $T_{C} = 25 °C$ $T_{C} = 25 °C$ | - - - | 15 10 9.0 | | ns ns nC |
| W _{AVL} | Avalanche Energy (L = 40mH) | • | 20 | - | - | mJ |

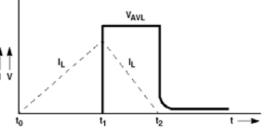
Notes:

1. Pulse : Test Pulse width = $300\mu s$, Duty Cycle = 2%

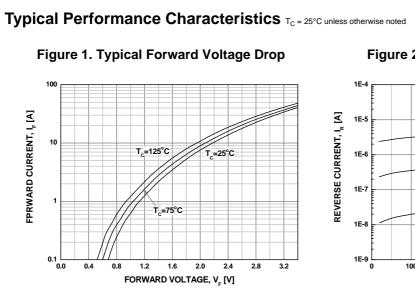
Test Circuit and Waveforms

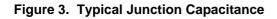






AVALANCHE CURRENT AND VOLTAGE WAVEFORMS





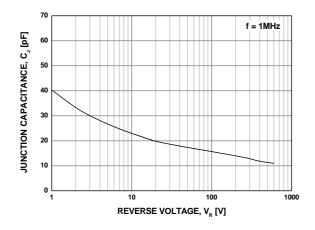


Figure 5. Typical Reverse Recovery Current

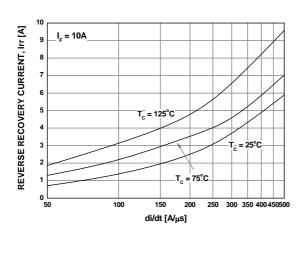


Figure 2. Typical Reverse Current

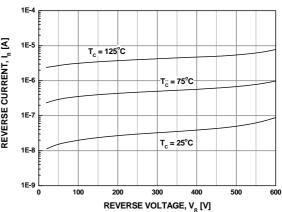


Figure 4. Typical Reverse Recovery Time

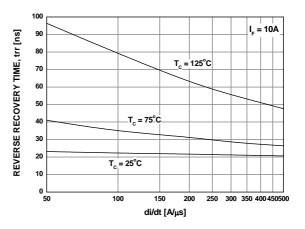
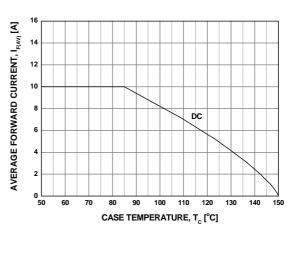
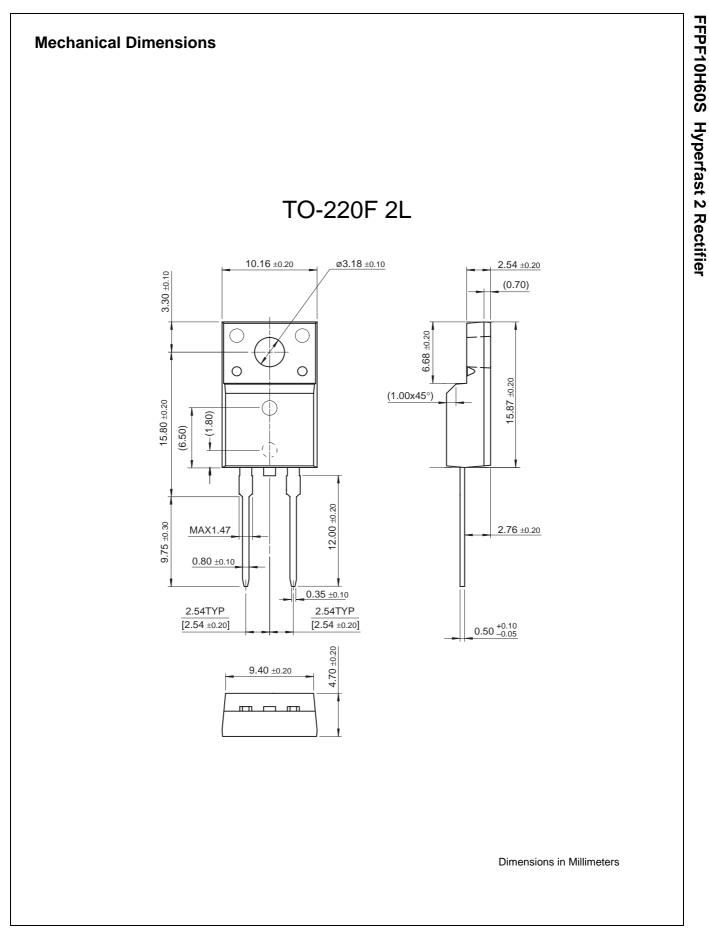


Figure 6. Forward Current Deration Curve







TRADEMARKS

The following are registered and unregistered trademarks Fairchild Semiconductor owns or is authorized to use and is not intended to be an exhaustive list of all such trademarks.

| ACEx® | GlobalOptoisolator™ | Power247 [®] | SyncFET™ |
|--------------------------------------|--------------------------------|---------------------------------|----------------------------------|
| Across the board. Around the world.™ | GTO™ | PowerEdge™ | TCM™ |
| ActiveArray™ | HiSeC™ | PowerSaver™ | The Power Franchise [®] |
| Bottomless™ | <i>i-Lo</i> ™ | PowerTrench [®] | |
| Build it Now™ | ImpliedDisconnect [™] | Programmable Active Droop™ | U. |
| CoolFET™ | IntelliMAX™ | QFET [®] | TinyBoost™ |
| CROSSVOLT™ | ISOPLANAR™ | QS™ | TinyBuck™ |
| CTL™ | MICROCOUPLER™ | QT Optoelectronics [™] | TinyLogic [®] |
| Current Transfer Logic™ | MicroPak™ | Quiet Series™ | TINYOPTO™ |
| DOME™ | MICROWIRE™ | RapidConfigure™ | TinyPower™ |
| E ² CMOS™ | MSX™ | RapidConnect™ | TinyWire™ |
| EcoSPARK [®] | MSXPro™ | ScalarPump™ | TruTranslation™ |
| EnSigna™ | OCX™ | SMART START™ | µSerDes™ |
| FACT Quiet Series™ | OCXPro™ | SPM [®] | UHC® |
| FACT® | OPTOLOGIC® | STEALTH™ | UniFET™ |
| FAST [®] | OPTOPLANAR [®] | SuperFET™ | VCX™ |
| FASTr™ | PACMAN™ | SuperSOT™-3 | Wire™ |
| FPS™ | POP™ | SuperSOT™-6 | |
| FRFET [®] | Power220 [®] | SuperSOT™-8 | |

DISCLAIMER

FAIRCHILD SEMICONDUCTOR RESERVES THE RIGHT TO MAKE CHANGES WITHOUT FURTHER NOTICE TO ANY PRODUCTS HEREIN TO IMPROVE RELIABILITY, FUNCTION, OR DESIGN. FAIRCHILD DOES NOT ASSUME ANY LIABILITY ARISING OUT OF THE APPLICATION OR USE OF ANY PRODUCT OR CIRCUIT DESCRIBED HEREIN; NEITHER DOES IT CONVEY ANY LICENSE UNDER ITS PATENT RIGHTS, NOR THE RIGHTS OF OTHERS. THESE SPECIFICATIONS DO NOT EXPAND THE TERMS OF FAIRCHILD'S WORLDWIDE TERMS AND CONDITIONS, SPECIFICALLY THE WARRANTY THEREIN, WHICH COVERS THESE PRODUCTS.

LIFE SUPPORT POLICY

FAIRCHILD'S PRODUCTS ARE NOT AUTHORIZED FOR USE AS CRITICAL COMPONENTS IN LIFE SUPPORT DEVICES OR SYSTEMS WITHOUT THE EXPRESS WRITTEN APPROVAL OF FAIRCHILD SEMICONDUCTOR CORPORATION.

As used herein:

- 1. Life support devices or systems are devices or systems which, (a) are intended for surgical implant into the body, or (b) support or sustain life, and (c) whose failure to perform when properly used in accordance with instructions for use provided in the labeling, can be reasonably expected to result in significant injury to the user.
- A critical component is any component of a life support 2. device or system whose failure to perform can be reasonably expected to cause the failure of the life support device or system, or to affect its safety or effectiveness.

| Datasheet Identification | Product Status | Definition |
|--------------------------|------------------------|--|
| Advance Information | Formative or In Design | This datasheet contains the design specifications for product development. Specifications may change in any manner without notice. |
| Preliminary | First Production | This datasheet contains preliminary data; supplementary data will be pub- lished at a later date. Fairchild Semiconductor reserves the right to make changes at any time without notice to improve design. |
| No Identification Needed | Full Production | This datasheet contains final specifications. Fairchild Semiconductor reserves the right to make changes at any time without notice to improve design. |
| Obsolete | Not In Production | This datasheet contains specifications on a product that has been discontin- ued by Fairchild semiconductor. The datasheet is printed for reference infor- mation only. |

PRODUCT STATUS DEFINITIONS



BUY

Datasheet

datasheet

X

<u></u>=- '

Download this

Home >> Find products >>

FFPF10H60S Hyperfast II Rectifier

Contents

 General description Features Applications Product status/pricing/packaging •Order Samples Qualification Support

General description

The FFPF10H60S is hyperfast 2rectifier (t_{rr}=25ns(Typ.) @ I_r=10A). it has half the recovery time of ultrafast rectifier and is silicon nitride passivated ion-implanted epitaxial planar construction.

This device is intended for use as freewheeling/clamping rectifiers in a variety of switching power supplies and other power swithching applications. Its low stored charge and hyperfast soft recovery minimize ringing and electrical noise in many power switching circuits reducing power loss in the switching transistors.

back to top

Features

- High Speed Switching (t_{rr}=25ns(Typ.) @ I_F=10A)
- High Reverse Voltage and High Reliability
- Avalanche Energy Rated
- Low Forward Voltage(V_F=2.1V(Typ.) @ I_F=10A)

back to top

Applications

General Purpose

Related Links

Request samples

How to order products

Product Change Notices (PCNs)

Support

Sales support

Quality and reliability

Design center

This page Print version

e-mail this datasheet

- Switching Mode Power Supply
- Free-wheeling diode for motor application
- Power switching circuits

back to top

Product status/pricing/packaging



| Product | Product status | Pb-free Status | Pricing* | Package type | Leads | Packing method | Package Marking Convention** |
|--------------|-----------------|--------------------|----------|----------------|-------|----------------|--|
| FFPF10H60STU | Full Production | Full Production | \$0.78 | <u>TO-220F</u> | 2 | RAIL | Line 1: \$Y (Fairchild logo) & Z (Asm. Plant Code) &E& 3 (3-Digit Date Code) Line 2: F10H60S |

* Fairchild 1,000 piece Budgetary Pricing

** A sample button will appear if the part is available through Fairchild's on-line samples program. If there is no sample button, please

contact a <u>Fairchild distributor</u> to obtain samples

 ${\cal V}$ Indicates product with Pb-free second-level interconnect. For more information click here.

Package marking information for product FFPF10H60S is available. Click here for more information .

back to top

Qualification Support

Click on a product for detailed qualification data

Product FFPF10H60STU

back to top

© 2007 Fairchild Semiconductor



Products | Design Center | Support | Company News | Investors | My Fairchild | Contact Us | Site Index | Privacy Policy | Site Terms & Conditions | Standard Terms & Conditions c