

N-Channel PowerTrench[®] MOSFET 30V, 35A, 7.0m Ω

Features

- Max $r_{DS(on)}$ = 7.0m Ω at V_{GS} = 10V, I_D = 14A
- Max r_{DS(on)} = 11.0mΩ at V_{GS} = 4.5V, I_D = 11.5A
- Advanced Package and Silicon combination for low r_{DS(on)} and high efficiency
- MSL1 robust package design
- RoHS Compliant

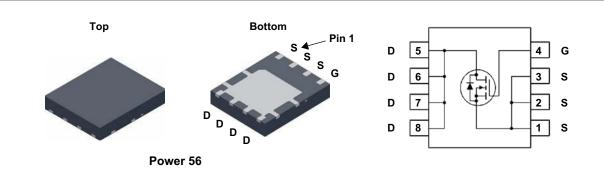


General Description

The FDMS0348 has been designed to minimize losses in power conversion application. Advancements in both silicon and package technologies have been combined to offer the lowest $r_{DS(on)}$ while maintaining excellent switching performance.

Applications

- Low Side for Synchronous Buck to Power Core Processor
- Secondary Side Synchronous Rectifier
- Low Side Switch in POL DC/DC Converter
- Oring FET/ Load Switch



MOSFET Maximum Ratings T_A = 25°C unless otherwise noted

Symbol	Parameter			Ratings	Units
V _{DS}	Drain to Source Voltage			30	V
V _{GS}	Gate to Source Voltage			±20	V
ID	Drain Current -Continuous (Package limited)	T _C = 25°C		35	
	-Continuous (Silicon limited)	T _C = 25°C		63	
	-Continuous	T _A = 25°C	(Note 1a)	14	— A
	-Pulsed	d 100			
E _{AS}	Single Pulse Avalanche Energy		(Note 3)	216	mJ
P _D	Power Dissipation	T _C = 25°C		50	14/
	Power Dissipation	T _A = 25°C	(Note 1a)	2.5	W
T _J , T _{STG}	Operating and Storage Junction Temperature Range			-55 to +150	°C

Thermal Characteristics

R _{0JC}	Thermal Resistance, Junction to Case	2.5	°C/W
$R_{\theta JA}$	Thermal Resistance, Junction to Ambient (Note 2	a) 50	C/vv

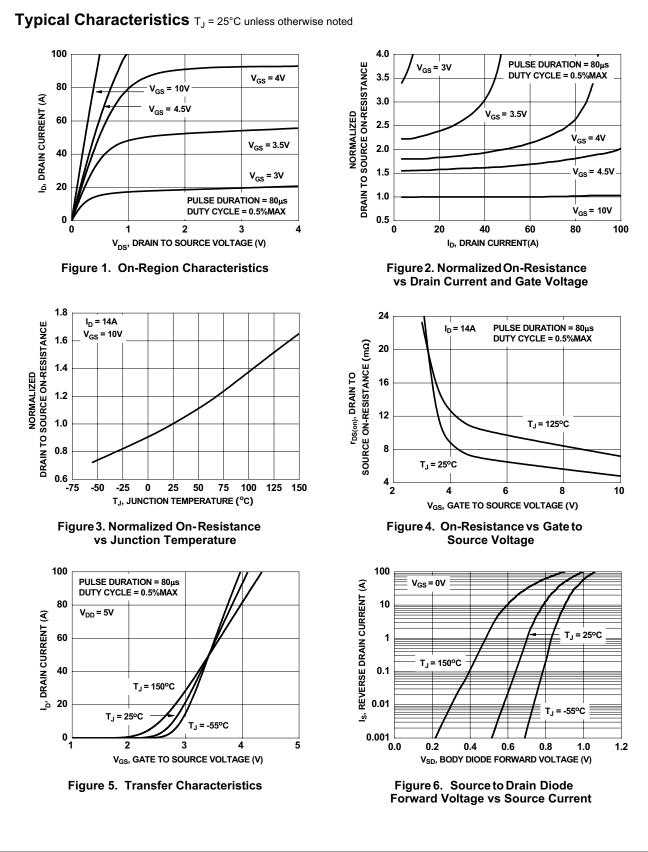
Package Marking and Ordering Information

Device Marking	Device	Package	Reel Size	Tape Width	Quantity
FDMS0348	FDMS0348	Power 56	13"	12mm	3000units

October 2014

Symbol	Parameter	Test Conditions	Min	Тур	Max	Units
Off Chara	cteristics					
BV _{DSS}	Drain to Source Breakdown Voltage	I _D = 250μA, V _{GS} = 0V	30			V
$\frac{\Delta BV_{DSS}}{\Delta T_{J}}$	Breakdown Voltage Temperature	$I_D = 250 \mu$ A, referenced to 25°C		24		mV/°C
	Zero Gate Voltage Drain Current	V _{DS} = 24V, V _{GS} = 0V			1	μA
I _{GSS}	Gate to Source Leakage Current	$V_{GS} = \pm 20V, V_{DS} = 0V$			±100	nA
		1.63 1.53			2.00	
	cteristics					· · ·
V _{GS(th)}	Gate to Source Threshold Voltage	$V_{GS} = V_{DS}, I_D = 250 \mu A$	1.0	1.8	3.0	V
$\frac{\Delta V_{GS(th)}}{\Delta T_J}$	Gate to Source Threshold Voltage Temperature Coefficient	$I_D = 250 \mu A$, referenced to $25^{\circ}C$		-5.7		mV/°C
		V _{GS} = 10V, I _D = 14A		5.5	7.0	
r _{DS(on)}	Static Drain to Source On Resistance	V _{GS} = 4.5V, I _D = 11.5A		8.5	11.0	mΩ
		V _{GS} = 10V, I _D = 14A, T _J = 125°C		8.2	10.5	
9 _{FS}	Forward Transconductance	V _{DD} = 10V, I _D = 14A		72		S
Dynamic	Characteristics					
C _{iss}	Input Capacitance			1195	1590	pF
C _{oss}	Output Capacitance	──V _{DS} = 15V, V _{GS} = 0V, f = 1MHz		555	740	pF
C _{rss}	Reverse Transfer Capacitance			95	145	pF
R _g	Gate Resistance	f = 1MHz		0.8	4.0	Ω
Switching	g Characteristics					
t _{d(on)}	Turn-On Delay Time			9	18	ns
t _r	Rise Time	$ V_{DD} = 15V, I_D = 14A, $ $ V_{GS} = 10V, R_{GEN} = 6\Omega $		3	10	ns
t _{d(off)}	Turn-Off Delay Time			21	34	ns
t _f	Fall Time			2	10	ns
Q _g	Total Gate Charge	V _{GS} = 0V to 10V		18	26	nC
Q _g	Total Gate Charge	$V_{GS} = 0V \text{ to } 5V$ $I_D = 15V,$ $I_D = 14A$		10	14	nC
Q _{gs}	Gate to Source Charge	I _D = 14A		3.2		nC
Q _{gd}	Gate to Drain "Miller" Charge	-		2.7		nC
-	urce Diode Characteristics					
V _{SD}	Source to Drain Diode Forward Voltage	V _{GS} = 0V, I _S = 14A (Note 2)		0.8	1.2	V
t	Reverse Recovery Time			27	44	ns
Q _{rr}	Reverse Recovery Charge	— I _F = 14A, di/dt = 100A/μs		15	27	nC
IOTES: . R _{0JA} is determi the user's boar	ned with the device mounted on a 1in ² pad 2 oz copper pad d design. a. 50°C/W when n 1in ² pad of 2 oz	nounted on a	b. 12	by design whi 5°C/W when i nimum pad ol	mounted on	а
	C O O O O Ise Width < 300μs, Duty cycle < 2.0%. 5°C, L = 3mH, I _{AS} = 12A, V _{DD} = 30V, V _{GS} = 10V.					

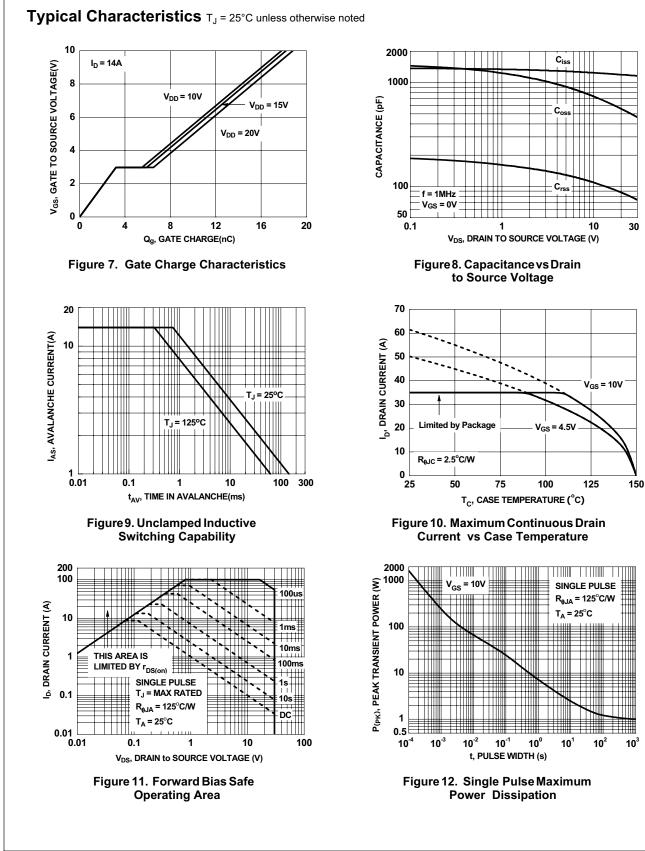
©2010 Fairchild Ser FDMS0348 Rev.C1 Corp



©2010 Fairchild Semiconductor Corporation FDMS0348 Rev.C1

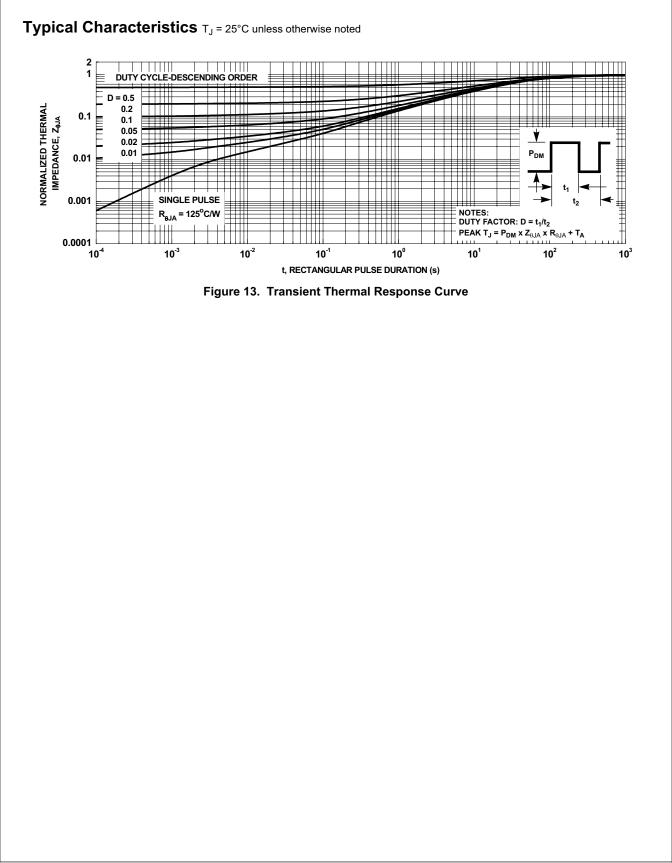
www.fairchildsemi.com



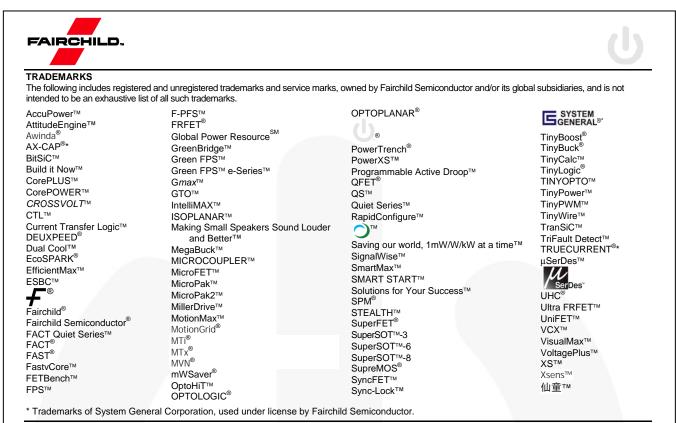


©2010 Fairchild Semiconductor Corporation FDMS0348 Rev.C1 4

www.fairchildsemi.com



FDMS0348 N-Channel PowerTrench[®] MOSFET



DISCLAIMER

FAIRCHILD SEMICONDUCTOR RESERVES THE RIGHT TO MAKE CHANGES WITHOUT FURTHER NOTICE TO ANY PRODUCTS HEREIN TO IMPROVE RELIABILITY, FUNCTION, OR DESIGN. TO OBTAIN THE LATEST, MOST UP-TO-DATE DATASHEET AND PRODUCT INFORMATION, VISIT OUR WEBSITE AT <u>HTTP://WWW.FAIRCHILDSEMI.COM</u>. FAIRCHILD DOES NOT ASSUME ANY LIABILITY ARISING OUT OF THE APPLICATION OR USE OF ANY PRODUCT OR CIRCUIT DESCRIBED HEREIN; NEITHER DOES IT CONVEY ANY LICENSE UNDER ITS PATENT RIGHTS, NOR THE RIGHTS OF OTHERS. THESE SPECIFICATIONS DO NOT EXPAND THE TERMS OF FAIRCHILD'S WORLDWIDE TERMS AND CONDITIONS, SPECIFICALLY THE WARRANTY THEREIN, WHICH COVERS THESE PRODUCTS.

LIFE SUPPORT POLICY

FAIRCHILD'S PRODUCTS ARE NOT AUTHORIZED FOR USE AS CRITICAL COMPONENTS IN LIFE SUPPORT DEVICES OR SYSTEMS WITHOUT THE EXPRESS WRITTEN APPROVAL OF FAIRCHILD SEMICONDUCTOR CORPORATION.

As used herein:

- Life support devices or systems are devices or systems which, (a) are intended for surgical implant into the body or (b) support or sustain life, and (c) whose failure to perform when properly used in accordance with instructions for use provided in the labeling, can be reasonably expected to result in a significant injury of the user.
- A critical component in any component of a life support, device, or system whose failure to perform can be reasonably expected to cause the failure of the life support device or system, or to affect its safety or effectiveness.

ANTI-COUNTERFEITING POLICY

Fairchild Semiconductor Corporation's Anti-Counterfeiting Policy. Fairchild's Anti-Counterfeiting Policy is also stated on our external website, www.fairchildsemi.com, under Sales Support.

Counterfeiting of semiconductor parts is a growing problem in the industry. All manufacturers of semiconductor products are experiencing counterfeiting of their parts. Customers who inadvertently purchase counterfeit parts experience many problems such as loss of brand reputation, substandard performance, failed applications, and increased cost of production and manufacturing delays. Fairchild is taking strong measures to protect ourselves and our customers from the proliferation of counterfeit parts. Fairchild strongly encourages customers to purchase Fairchild parts either directly from Fairchild or from Authorized Fairchild Distributors who are listed by country on our web page cited above. Products customers buy either from Fairchild directly or from Authorized Fairchild Distributors are genuine parts, have full traceability, meet Fairchild's quality standards for handling and storage and provide access to Fairchild's full range of up-to-date technical and product information. Fairchild and our Authorized Distributors will stand behind all warranties and will appropriately address any warranty issues that may arise. Fairchild will not provide any warranty coverage or other assistance for parts bought from Unauthorized Sources. Fairchild is committed to combat this global problem and encourage our customers to do their part in stopping this practice by buying direct or from authorized distributors.

PRODUCT STATUS DEFINITIONS

Definition of Terms

Datasheet Identification	Product Status	Definition
Advance Information	Formative / In Design	Datasheet contains the design specifications for product development. Specifications may change in any manner without notice.
Preliminary	First Production	Datasheet contains preliminary data; supplementary data will be published at a later date. Fairchild Semiconductor reserves the right to make changes at any time without notice to improve design.
No Identification Needed	Full Production	Datasheet contains final specifications. Fairchild Semiconductor reserves the right to make changes at any time without notice to improve the design.
Obsolete	Not In Production	Datasheet contains specifications on a product that is discontinued by Fairchild Semiconductor. The datasheet is for reference information only.
		Rev. 173