Bipolar Transistor

(–)50 V, (–)3 A, Low V_{CE}(sat) (PNP)NPN Single TP/TP–FA

Features

- Adoption of FBET and MBIT Processes
- Large Current Capacitance and Wide ASO
- Low Collector to Emitter Saturation Voltage
- Fast Switching Speed
- Small and Slim Package Making it Easy to Make 2SB1202/2SD1802–used Sets Smaller
- These Devices are Pb-Free and are RoHS Compliant

Applications

• Voltage Regulators, Relay Drivers, Lamp Drivers, Electrical Equipment

ABSOLUTE MAXIMUM RATINGS at T_A = 25°C

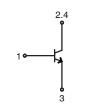
Parameter	Symbol	Conditions	Ratings	Unit
Collector to Base Voltage	V _{CBO}		(–)60	V
Collector to Emitter Voltage	V _{CEO}		(–)50	V
Emitter to Base Voltage	V _{EBO}		(–)6	V
Collector Current	۱ _C		(–)3	А
Collector Current (Pulse)	I _{CP}		(–)6	А
Collector Dissipation	P _C		1	W
		$T_C = 25^{\circ}C$	15	W
Junction Temperature	TJ		150	°C
Storage Temperature	T _{STG}		– 55 to +150	°C

Stresses exceeding those listed in the Maximum Ratings table may damage the device. If any of these limits are exceeded, device functionality should not be assumed, damage may occur and reliability may be affected.



ON Semiconductor®

www.onsemi.com



(For PNP, the polarity is reversed.)

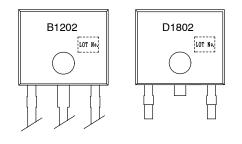




IPAK / TP CASE 369AJ

DPAK / TP-FA CASE 369AH

MARKING DIAGRAM



ORDERING INFORMATION

See detailed ordering and shipping information on page 8 of this data sheet.

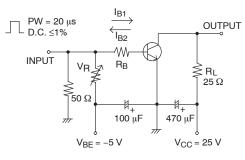
ELECTRICAL CHARACTERISTICS at $T_A = 25^{\circ}C$

		Conditions	Ratings			
Parameter	Symbol		Min	Тур	Max	Unit
Collector Cutoff Current	I _{CBO}	V_{CB} = (-)40 V, I _E = 0 A			(-)1	μΑ
Emitter Cutoff Current	I _{EBO}	V _{EB} = (-)4V, I _C = 0 A			(-)1	μΑ
DC Current Gain	h _{FE} 1	V _{CE} = (-)2 V, I _C = (-)100 mA	100*		560*	
	h _{FE} 2	V _{CE} = (-)2 V, I _C = (-)3 A	35			
Gain-Bandwidth Product	f _T	V _{CE} = (-)10 V, I _C = (-)50 mA		150		MHz
Output Capacitance	Cob	V _{CB} = (-)10 V, f = 1 MHz		(39)25		pF
Collector to Emitter Saturation Voltage	V _{CE} (sat)	I _C = (-)2 A, I _B = (-)100 mA		(-0.35)0.19	(-0.7)0.5	V
Base to Emitter Saturation Voltage	V _{BE} (sat)	V _{CE} = (-)2 V, I _C = (-)100 mA		(-)0.94	(-)1.2	V
Collector to Base Breakdown Voltage	V _{(BR)CBO}	I _C = (-)10 μA, I _E = 0 A	(-)60			V
Collector to Emitter Breakdown Voltage	V _{(BR)CEO}	I_{C} = (-)1 mA, R_{BE} = Ω	(-)50			V
Emitter to Base Breakdown Voltage	V _{(BR)EBO}	I _E = (-)10 μA, I _C = 0 A	(-)6	1		V
Turn–On Time	ton	See specified Test Circuit		70		ns
Storage Time	tstg	Circuit		(450)650		ns
Fall Time	tf	1 1		35		ns

Product parametric performance is indicated in the Electrical Characteristics for the listed test conditions, unless otherwise noted. Product performance may not be indicated by the Electrical Characteristics if operated under different conditions. *The 2SB1202/2SD1802 are classified by 100 mA h_{FE} as follows :

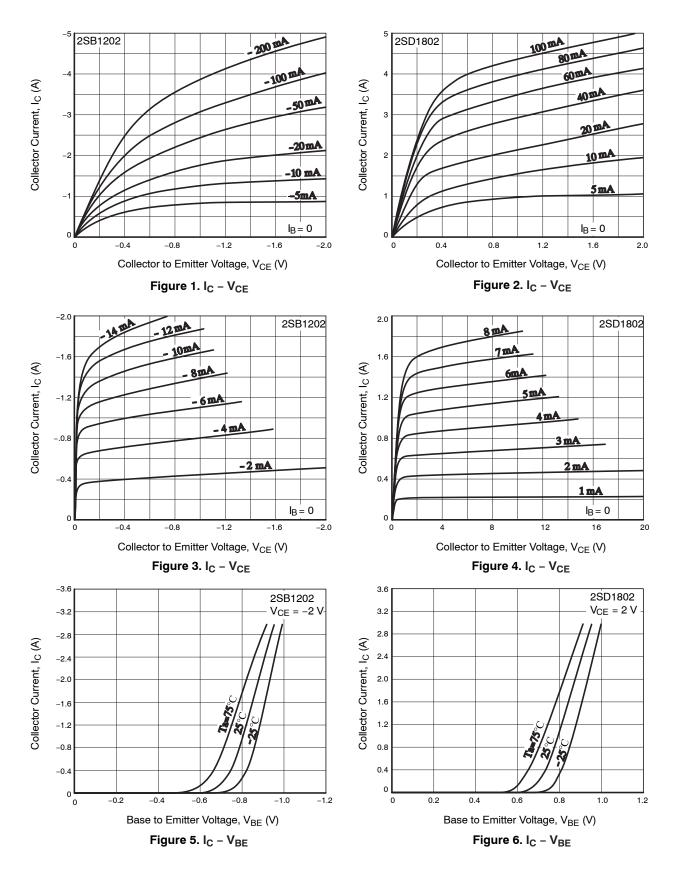
Rank	R	S	Т	U
h _{FE}	100 to 200	140 to 280	200 to 400	280 to 560

Switching Time Test Circuit

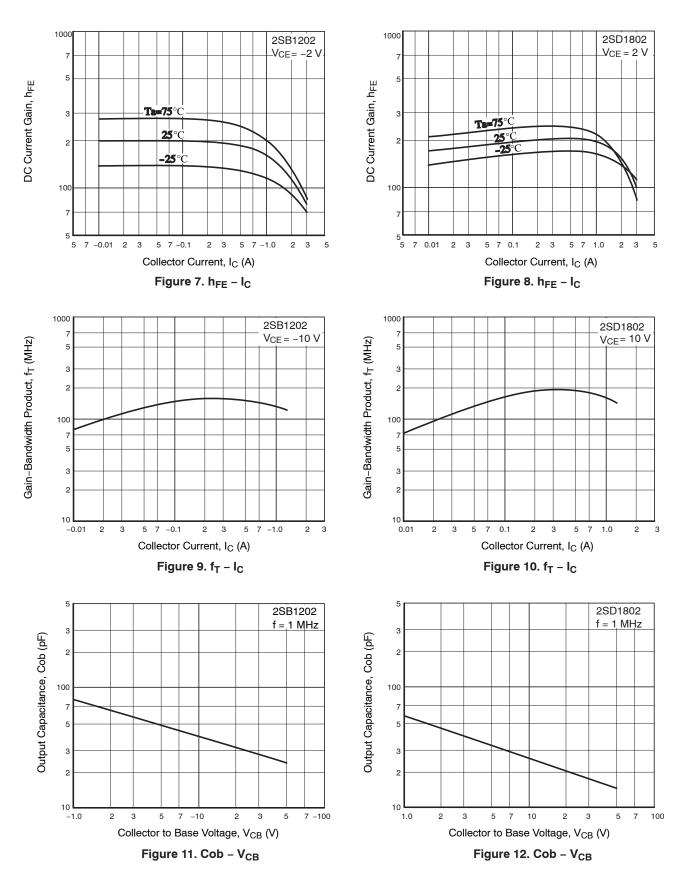


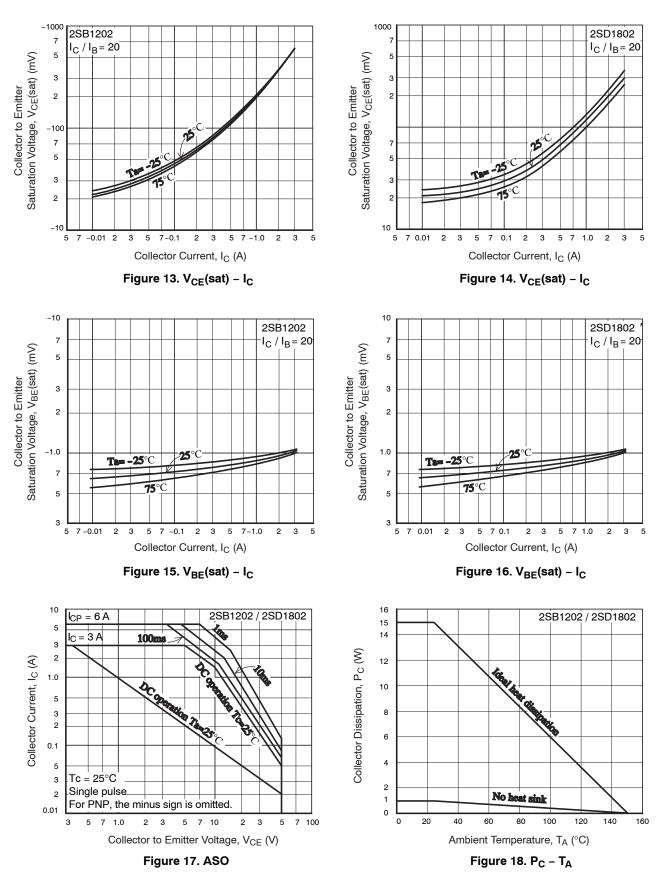
 I_C = 10 I_{B1} = -10 I_{B2} = 1 A For PNP, the polarity is reversed.

TYPICAL CHARACTERISTICS

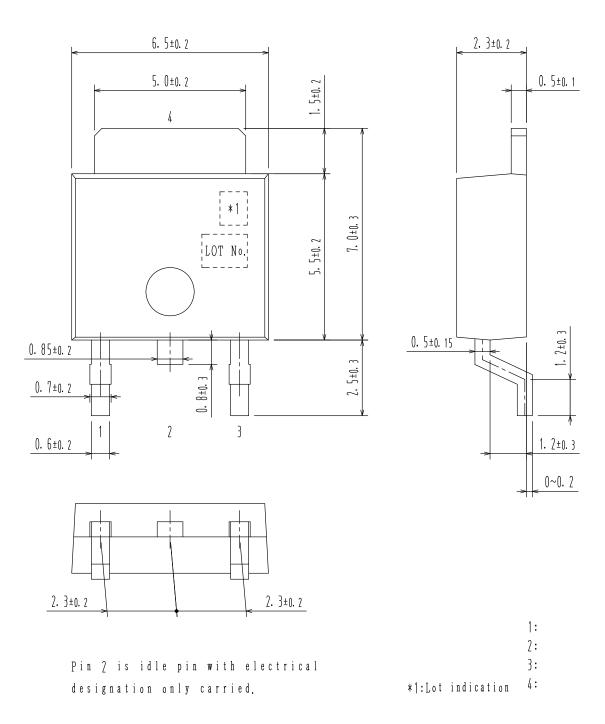


TYPICAL CHARACTERISTICS (continued)

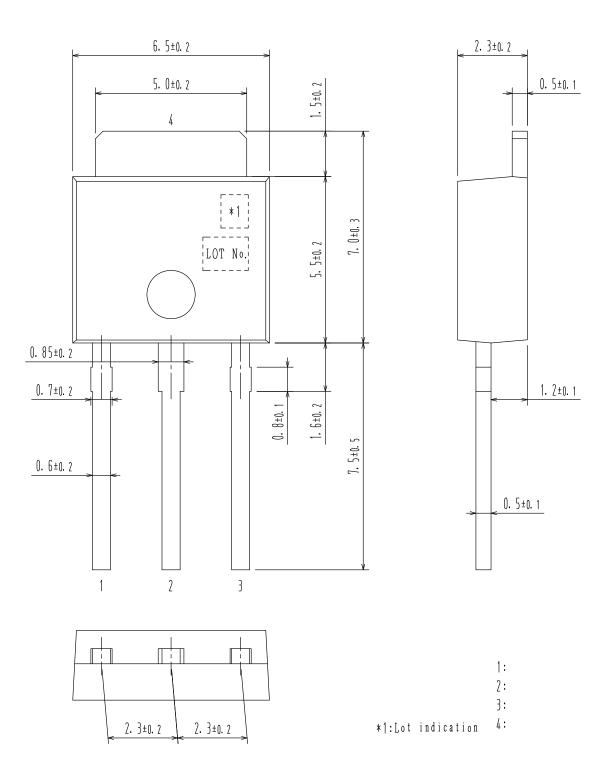




DPAK / TP-FA CASE 369AH ISSUE O







ORDERING INFORMATION

Device	Package	Shipping†	memo
2SB1202S-E	TP	500pcs./bag	Pb-Free
2SB1202T-E	TP	500pcs./bag	
2SD1802S-E	TP	500pcs./bag	
2SD1802T-E	TP	500pcs./bag	
2SB1202S-TL-E	TP-FA	700pcs./reel	
2SB1202T-TL-E	TP-FA	700pcs./reel	
2SD1802S-TL-E	TP-FA	700pcs./reel	
2SD1802T-TL-E	TP-FA	700pcs./reel	

+For information on tape and reel specifications, including part orientation and tape sizes, please refer to our Tape and Reel Packaging Specifications Brochure, BRD8011/D.

ON Semiconductor and are trademarks of Semiconductor Components Industries, LLC dba ON Semiconductor or its subsidiaries in the United States and/or other countries. ON Semiconductor owns the rights to a number of patents, trademarks, copyrights, trade secrets, and other intellectual property. A listing of ON Semiconductor's product/patent coverage may be accessed at <u>www.onsemi.com/site/pdf/Patent-Marking.pdf</u>. ON Semiconductor reserves the right to make changes without further notice to any products herein. ON Semiconductor makes no warranty, representation or guarantee regarding the suitability of its products for any particular purpose, nor does ON Semiconductor assume any liability arising out of the application or use of any product or circuit, and specifically disclaims any and all liability, including without limitation special, consequential or incidental damages. Buyer is responsible for its products and applications using ON Semiconductor products, including compliance with all laws, regulations and safety requirements or standards, regardless of any support or applications information provided by ON Semiconductor "Typical" parameters which may be provided in ON Semiconductor dates sheets and/or application by customer's technical experts. ON Semiconductor does not convey any license under its patent rights or others. ON Semiconductor products are not designed, intended, or authorized for use as a critical component in life support systems or any FDA Class 3 medical devices or medical devices with a same or similar classification in a foreign jurisdiction or any devices intended for implantation in the human body. Should Buyer purchase or use ON Semiconductor hardles against all claims, costs, damages, and expenses, and reasonable attorney fees arising out of, directly or indirectly, any claim of personal injury or death associated with such unintended or unauthorized application, Buyer shall indemnify and hold ON Semiconductor and its officers, employees, subsidiaries, affiliates, and distributors h

Phone: 421 33 790 2910

PUBLICATION ORDERING INFORMATION

LITERATURE FULFILLMENT:

Literature Distribution Center for ON Semiconductor 19521 E. 32nd Pkwy, Aurora, Colorado 80011 USA Phone: 303-675-2175 or 800-344-3860 Toll Free USA/Canada Fax: 303-675-2176 or 800-344-3867 Toll Free USA/Canada Email: orderlit@onsemi.com N. American Technical Support: 800–282–9855 Toll Free USA/Canada Europe, Middle East and Africa Technical Support: ON Semiconductor Website: www.onsemi.com

Order Literature: http://www.onsemi.com/orderlit

For additional information, please contact your local Sales Representative